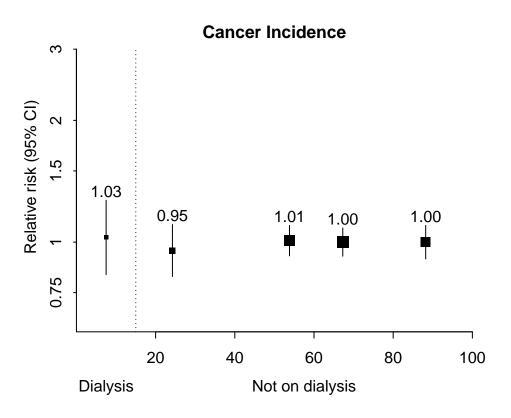
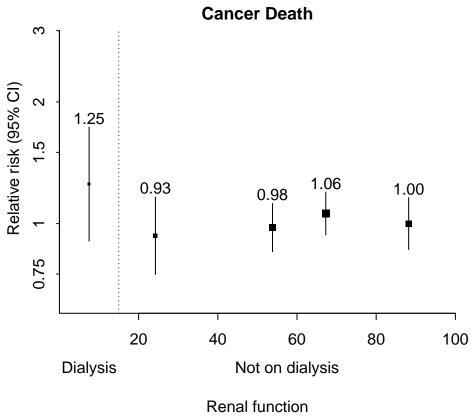
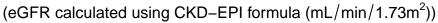
Additional file 4: Relevance of renal function to cancer incidence and cancer death, after adjustment for age, sex, ethnicity and smoking status, using Fine and Gray regression



 $\label{eq:Renal function} \mbox{(eGFR calculated using CKD-EPI formula (mL/min/1.73m^2))}$





Relative risks are stated above 95% CI and the number of events is given below 95% CI.