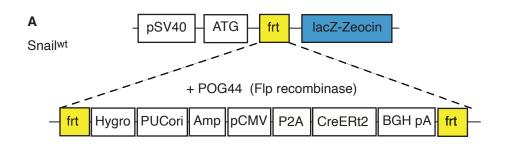
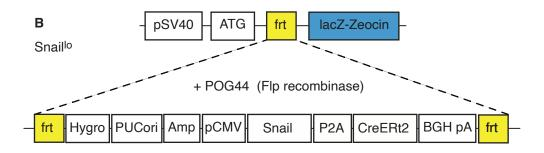
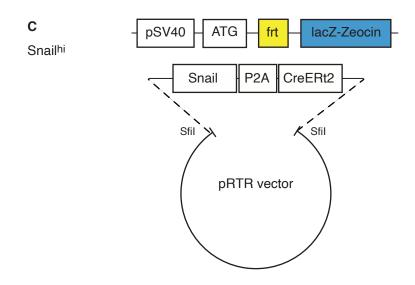
DLD-1 cells Chromosome 10







Supplementary Figure 1 - Constructs used to generate inducible EMT cell lines.

Schematic of plasmids used to generate (A) Snail-wt and (B) Snail-lo cells introduced by frt recombination into the previously engineered frt site on chromosome 10 (Holland et al., 2012). (C) Schematic of episome used to generate Snail-hi cells (Siemens et al., 2011).