
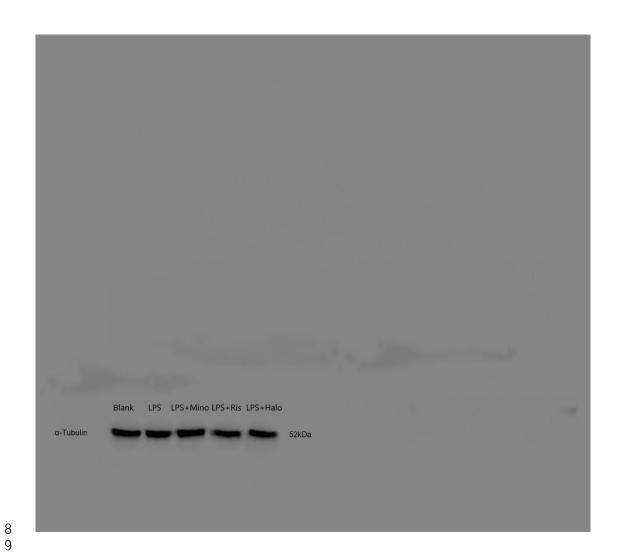

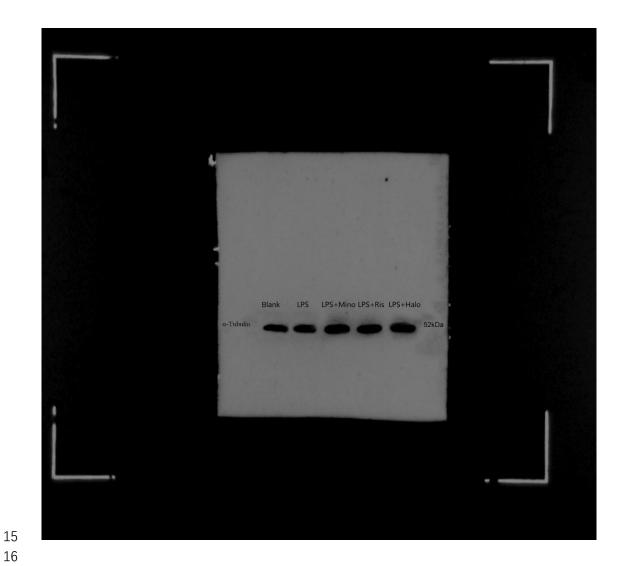
- **Supplemental information**
- 2 Supplemental figures
- 3 Fig.S1 Full-length gels and western blots for iNOS and α-Tubulin in the different
- 4 **treatment groups.** This supplemental figure corresponds to the western blots in Fig.6C.
- 5 Abbreviation: LPS lipopolysaccharide; Mino Minocycline; Ris Risperidone; Halo
- 6 Haloperidol.



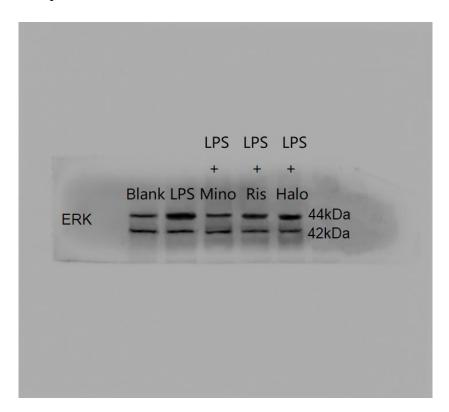


- Fig.S2 Full-length gels and western blots for JNK and α-Tubulin in the different
- treatment groups. This supplemental figure corresponds to the western blots in Fig.
- 7B. Abbreviation: LPS lipopolysaccharide; Mino Minocycline; Ris Risperidone; Halo
- 13 Haloperidol.





- 17 Fig. S3 Full-length gels and western blots for ERK and α-Tubulin in the different
- treatment groups. This supplemental figure corresponds to the western blots in Fig.
- 19 7B. Abbreviation: LPS lipopolysaccharide; Mino Minocycline; Ris Risperidone; Halo
- 20 Haloperidol.



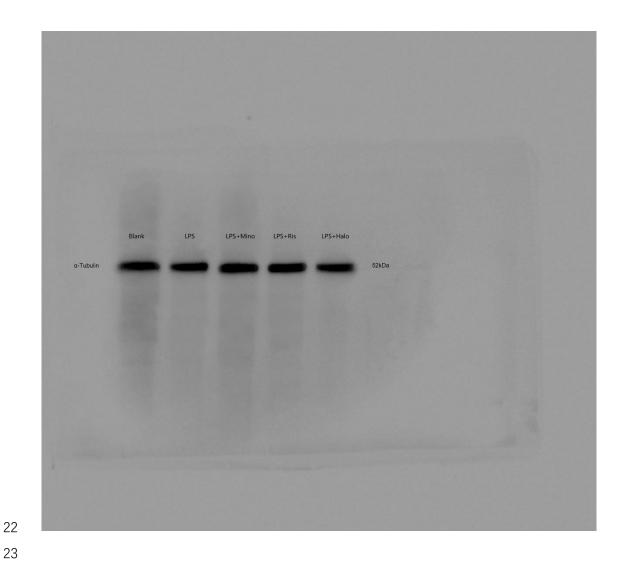
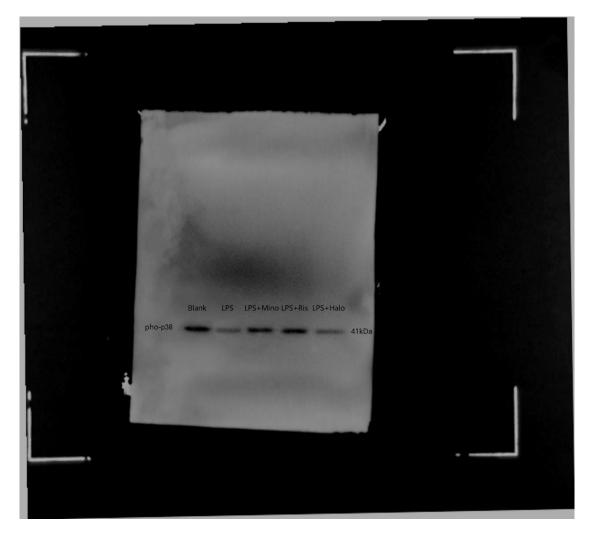
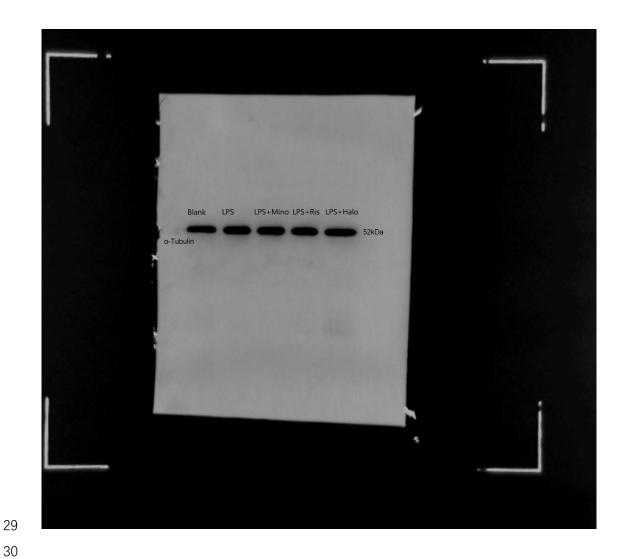



Fig.S4 Full-length gels and western blots for pho-p38 and α-Tubulin in the different treatment groups. This supplemental figure corresponds to the western blots in Fig. 7B. Abbreviation: LPS lipopolysaccharide; Mino Minocycline; Ris Risperidone; Halo Haloperidol.





- Fig.S5 Full-length gels and western blots for p38 and α-Tubulin in the different
- 32 **treatment groups.** This supplemental figure corresponds to the western blots in Fig.
- 33 7B. Abbreviation: LPS lipopolysaccharide; Mino Minocycline; Ris Risperidone; Halo
- 34 Haloperidol.




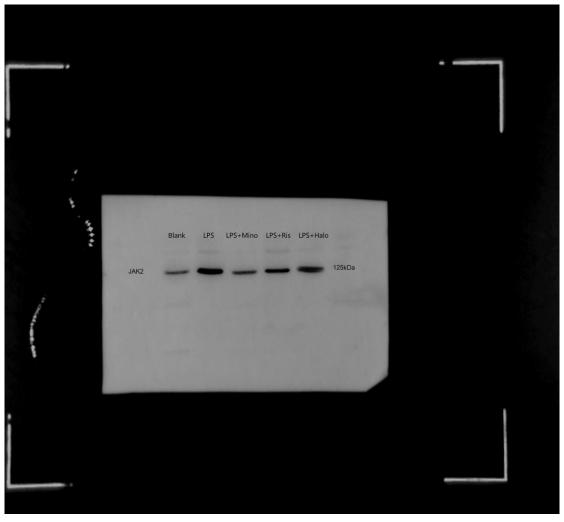
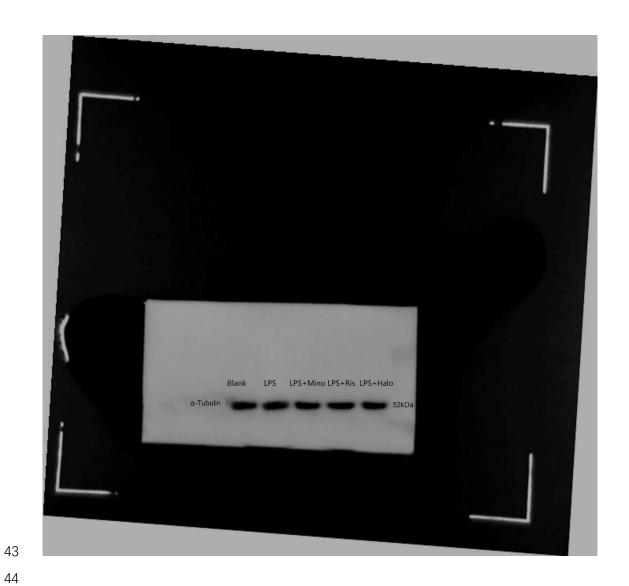


Fig.S6 Full-length gels and western blots for JAK2 and α-Tubulin in the different treatment groups. This supplemental figure corresponds to the western blots in Fig. 8B. Abbreviation: LPS lipopolysaccharide; Mino Minocycline; Ris Risperidone; Halo Haloperidol.





- Fig.S7 Full-length gels and western blots for STAT3 and  $\alpha$ -Tubulin in the different
- 46 **treatment groups.** This supplemental figure corresponds to the western blots in Fig.
- 8B. Abbreviation: LPS lipopolysaccharide; Mino Minocycline; Ris Risperidone; Halo
- 48 Haloperidol.

