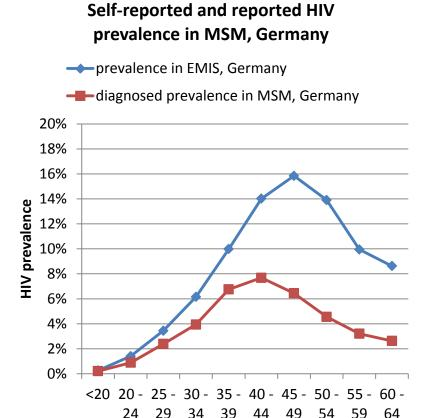
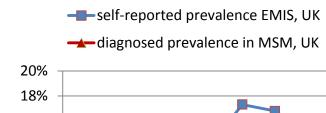
Additional figures:

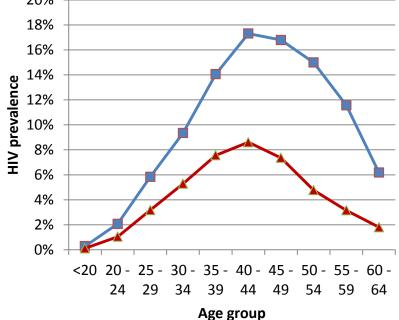
Self-reported and reported HIV prevalence in MSM by 5-year age groups in Germany, United Kingdom, the Netherlands, Sweden, Portugal, and the Czech Republic.



Age group

Self-reported and reported HIV prevalence in MSM, UK

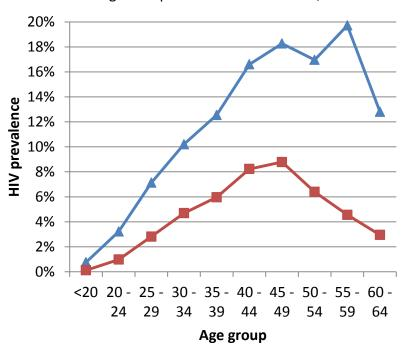




Self-reported and reported HIV prevalence in MSM, Netherlands

→ self-reported prevalence EMIS, NL

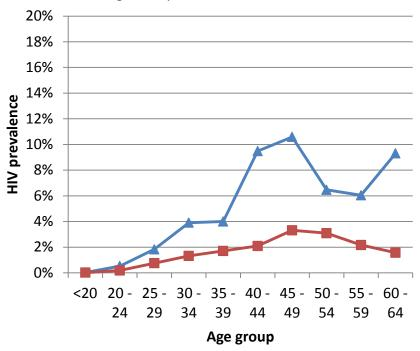
---diagnosed prevalence in care MSM, NL



Self-reported and reported HIV prevalence in MSM, Sweden

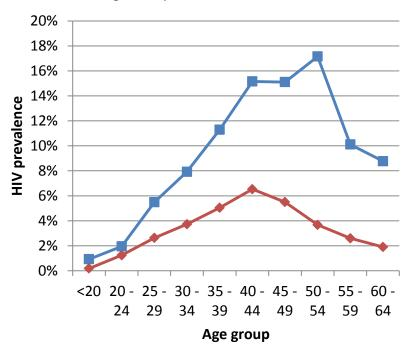
→ self-reported prevalence EMIS, SE

---diagnosed prevalence in care MSM, SE



Self-reported and reported HIV prevalence in MSM, Portugal

- diagnosed prevalence in care MSM, PT



Self-reported and reported HIV prevalence in MSM, Czech Republic

- → diagnosed prevalence in care MSM, CZ 3%
 - diagnosed prevalence in care MSM, CZ 2%

