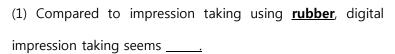
## **Questionnaire**

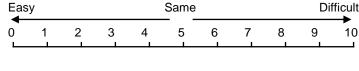
"Digital impression taking" is a method performed using the portable medical device "Digital scanner (Intraoral scanner)", which is capable of three-dimensional scanning of dental arches and generating a digital imprint.

## PART I (Before training)

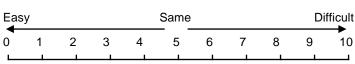
Please select the option that best describes your views about digital impression taking (select only one option "V")





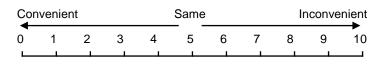


(2) Compared to impression taking using **alginate**, digital impression taking seems \_\_\_\_\_.



#### 2. The expected inconvenience caused to patients during digital impression taking

(1) Compared to impression taking using <u>rubber</u>, digital impression taking seems \_\_\_\_\_.



(2) Compared to impression taking using **alginate**, digital impression taking seems \_\_\_\_\_.

Cor	nvenie	nt			Same	!		Ir	nconve	nient
0	1	2	3	4	5	6	7	8	9	10
1					- 1					

## Please select the option that best describes your **views** about digital impression taking (select only one option "V")

3. In taking an impression using a digital scanner in the clinical environment,

		Moderately disagree	Slightly disagree	Neutral	Slightly agree	Moderately agree	Strongly agree
(1) I think it is more reliable than impression taking using <b>rubber</b> .	1	2	3	4	5	6	7
(2) I think it is more reliable than impression taking using <b>alginate</b> .	1	2	3	4	5	6	7
(3) I think model management will get more convenient.	1	2	3	4	5	6	7
(4) I think it can save time in comparison with impression taking using rubber.	1	2	3	4	5	6	7
(5) I think it can save time in comparison with taking using <b>alginate</b> .	1	2	3	4	5	6	7
(6) I think the entire treatment process will become simpler.	1	2	3	4	5	6	7
(7) I think it will be useful for attracting the patient's attention.	1	2	3	4	5	6	7
(8) I think it can gain the patient's trust.	1	2	3	4	5	6	7
(9) I think it will be helpful for promoting the dental clinic.	1	2	3	4	5	6	7
(10) I think it can be learned and mastered in a short time.	1	2	3	4	5	6	7
(11) I think the degree of proficiency will affect accuracy.	1	2	3	4	5	6	7

4. I think that if I take a digital impression, I will get ahead of another $$	
colleague who does not use it.	

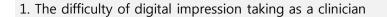
5. I think taking an impression using a digital so	canner is generally
useful in the clinical environment.	

6. Overall, I prefer taking impressions using a digital s	canner in the
clinical environment.	

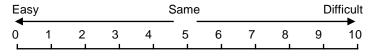
	Moderately disagree	Slightly disagree	Neutral	Slightly agree	Moderately agree	Strongly agree
1	2	3	4	5	6	7
1	2	3	4	5	6	7
1	2	3	4	5	6	7

## **PART II (After training)**

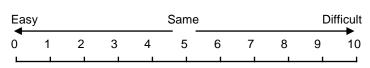
Please select the option that best describes your views about digital impression taking (select only one option "V")



(1) Compared to impression taking using <u>rubber</u>, digital impression taking was \_\_\_\_\_.

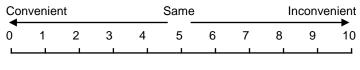


(2) Compared to impression taking using **alginate**, digital impression taking was \_\_\_\_\_.



#### 2. The inconvenience caused to patients during digital impression taking

(1) Compared to impression taking using **rubber**, digital impression taking was \_\_\_\_\_.



(2) Compared to impression taking using **alginate**, digital impression taking was \_\_\_\_\_.

Cor	nvenie	nt	Same			Same				nient
0	1	2	3	4	_ <sub>5</sub>	6	7	8	9	10

## Please select the option that best describes your **views** about digital impression taking (select only one option "V")

3. In taking an impression using a digital scanner in the clinical environment,

		Moderately disagree	Slightly disagree	Neutral	Slightly agree	Moderately agree	Strongly agree
(1) I think it is more reliable than impression taking using <b>rubber</b> .	1	2	3	4	5	6	7
(2) I think it is more reliable than impression taking using <b>alginate</b> .	1	2	3	4	5	6	7
(3) I think model management will get more convenient.	1	2	3	4	5	6	7
(4) I think it can save time in comparison with impression taking using rubber.	1	2	3	4	5	6	7
(5) I think it can save time in comparison with taking using <b>alginate</b> .	1	2	3	4	5	6	7
(6) I think the entire treatment process will become simpler.	1	2	3	4	5	6	7
(7) I think it will be useful for attracting the patient's attention.	1	2	3	4	5	6	7
(8) I think it can gain the patient's trust.	1	2	3	4	5	6	7
(9) I think it will be helpful for promoting the dental clinic.	1	2	3	4	5	6	7
(10) I think it can be learned and mastered in a short time.	1	2	3	4	5	6	7
(11) I think the degree of proficiency will affect accuracy.	1	2	3	4	5	6	7

4. I think that if I take a digital impression, I will get ahead of another $$	
colleague who does not use it.	

5. I think taking an impression using a digital so	canner is generally
useful in the clinical environment.	

6. Overall, I prefer taking impressions using a digital s	canner in the
clinical environment.	

	Moderately disagree	Slightly disagree	Neutral	Slightly agree	Moderately agree	Strongly agree
1	2	3	4	5	6	7
1	2	3	4	5	6	7
1	2	3	4	5	6	7

# **PART III (After training)**

Please select the option that best describes your **preferences** regarding digital impression taking (select only one option "V")

1.	In comparison with the conventional method of taking an impression, do you prefer the method of taking impressions using a digital intraoral scanner?							
	① Strongly disagree (Not at all)	② Disagree (No)	③ Agree (Yes)	Strongly agree (Completely)				
2.	Are you willing to continue using a	digital intraoral scar	nner?					
	① Strongly disagree (Not at all)	② Disagree (No)	③ Agree (Yes)	(4) Strongly agree (Completely)				
3.	Are you willing to recommend a dig	gital intraoral scanne	er to people around	you?				
	① Strongly disagree (Not at all)	② Disagree (No)	③ Agree (Yes)	Strongly agree (Completely)				
4.	Do you think it is worth investing til	me in learning how to	o use a digital intrad	oral scanner?				
	① Strongly disagree (Not at all)	② Disagree (No)	③ Agree (Yes)	(4) Strongly agree (Completely)				
5.	Do you think that there is a differen	nce in accuracy betw	een digital impress	ion taking by a skilled person and a beginner?				
	① Strongly disagree (Not at all)	② Disagree (No)	③ Agree (Yes)	Strongly agree (Completely)				
6.	Would you like to keep receiving information about digital intraoral scanners?							
	① Strongly disagree (Not at all)	② Disagree (No)	③ Agree (Yes)	Strongly agree (Completely)				

## **PART IV (After training)**

You have received training to use the digital intraoral scanners iTero and Trios.

Please select the option that best describes your opinion about their clinical usefulness (select only one option "V")

Α	hο	ΙIŤ	11	er	'n


1.	I think the head of the iTero unit is  ① Strongly disagree (Not at all)	0	③ Agree (Yes)	Strongly agree (Completely)
2.	I think the head size of iTero is small	all.		
	① Strongly disagree (Not at all)	② Disagree (No)	③ Agree (Yes)	4) Strongly agree (Completely)
3.	I think the software management o	f iTero is easy.		
	① Strongly disagree (Not at all)	② Disagree (No)	③ Agree (Yes)	4 Strongly agree (Completely)
4.	I think it is possible to quickly mast	er the use of the iTe	ro scanner.	
	① Strongly disagree (Not at all)	② Disagree (No)	③ Agree (Yes)	4 Strongly agree (Completely)
5.	I think the iTero unit provides a good	od grip.		
	① Strongly disagree (Not at all)	② Disagree (No)	③ Agree (Yes)	④ Strongly agree (Completely)
6.	I think handing the iTero unit is cor	venient.		
	① Strongly disagree (Not at all)	② Disagree (No)	③ Agree (Yes)	4 Strongly agree (Completely)
۸Ь	out Trice			
ΑĎ	out Trios			

Ab	out Trios			
1.	I think the head of the Trios is light  ① Strongly disagree (Not at all)	weight. ② Disagree (No)	③ Agree (Yes)	④ Strongly agree (Completely)
2.	I think the head size of Trios is small	all.		
	① Strongly disagree (Not at all)	② Disagree (No)	③ Agree (Yes)	Strongly agree (Completely)
3.	I think the software management o	f Trios is easy.		
	① Strongly disagree (Not at all)	② Disagree (No)	③ Agree (Yes)	Strongly agree (Completely)
4.	I think it is possible to quickly mast	er the use of the Tric	s scanner.	
	① Strongly disagree (Not at all)	② Disagree (No)	③ Agree (Yes)	④ Strongly agree (Completely)
5.	I think the Trios unit provides a goo	od grip.		
	① Strongly disagree (Not at all)	② Disagree (No)	③ Agree (Yes)	Strongly agree (Completely)
6.	I think handling the Trios unit is con	nvenient.		
	① Strongly disagree (Not at all)	② Disagree (No)	③ Agree (Yes)	4) Strongly agree (Completely)

# PART V (After training)

You have received training to use the digital intraoral scanners iTero and Trios.

Please select the option that best describes your views about the two intraoral scanners (select only one option "V")



,	Ina	Inconvanianca	Calledd to	nationtc	durina	didital	IMPLACTION	takına
<b>∠</b> .	1110	inconvenience	causeu ic	Daliellis	uurinu	ulullai	ILLIDICSSIOLI	takiiiu
						5.1.5.1.		

(1)	3 A /I			• • •	•-
(1)	When	undergoing	scanning	with	Hero
(+)	***	anacigonig	Scarning	VVICII	11010

(2)	When	undergoing	scanning	with	Trios
(Z)	vvnen	unaeraoma	Scariffilli	WILLI	11105

Convenient				Same				inconvenien			
0	1	2	3	4	5	6	7	8	9	10	
Cor	venie	nt			Same			Ir	nconve	nient	
•	1	2	3	4		6	7	Ω	۵	10	