Freetext Matching Algorithm: Manual

Anoop D. Shah

Clinical Epidemiology Group, University College London, London, UK

June 2012

The Freetext Matching Algorithm extracts structured information in the form of Read terms, dates and numerical values from unstructured free text. The algorithm is implemented as a Visual Basic program in a Microsoft Access database. The program was developed initially in 2003-2005 by Anoop Shah working for the General Practice Research Database (GPRD) Division of the Medicines and Healthcare products Regulatory Agency, and subsequently with the Clinical Epidemiology Group, University College London. The source code is licensed under the GNU General Public License Version 3 (http://www.gnu.org/copyleft/gpl.html). The database includes the '2of4brif' dictionary of common English words, part of the 12dicts set of wordlists compiled by Alan Beale (http://wordlist.sourceforge.net/12dicts-readme.html).

Contents

I.	GENERAL DESCRIPTION AND USER GUIDE			
1.	Overview	7		
2.	Analysis modes	9		
3.	Rationale for design of the system	9		
	3.1. Standardisation of Read/OXMIS terms	10		
	3.2. Selection of terms	11		
	3.3. Why we included OXMIS terms	11		
	3.4. Adding new codes	11		
4.	Analysis sequence	11		
	4.1. Sub main_termref	12		
	4.2. Sub main	13		

	4.3.	Negation	4
	4.4.	Spelling correction	4
	4.5.	Scoring of candidate Read term matches	15
		4.5.1. Technical details of readscore scoring system	15
5.	Data	abase tables 1	6
•			16
	3.1.		16
			18
			18
		j j	19
			19
		E	19 20
	5.0	<i>C</i> –1	
	5.2.		22
		\mathcal{E}	22
			22
			22
	5.3.		23
	5.4.		23
		\mathcal{E}	23
		-	25
		5.4.3. Read_attr2 table	25
		5.4.4. Oxmis_termref table	26
6.	How	to use the program 2	26
	6.1.	Form freetext	26
	6.2.		26
	6.3.		27
	6.4.	<u> </u>	27
	6.5.		29
			29
7	Fxai	mples of analysis 2	29
• •	7.1.	r	29
	7.2.		29
	7.3.	11	30
	7.3. 7.4.		30
	7. 4 . 7.5.		30
			31
	7.6.	8 3	
	7.7.		31
	7.8.	Time or date mode 'T'	31
8.			31
			31
	8.2.	Dates	32

			32 33
۵			34
Э.		, 9	34
			34 34
	9.2.	, , ,	3 4 35
		y	35
			36
	9.3.	y y	30 37
	9.3.	=	31 37
			3 i 37
			31 38
			38
	9.4.	ϵ	38
	9.4.		
			39 40
		ı	40
			41
		S	41
	0.5		42 42
	9.5.	Other tables	42
10	Test	ing the algorithm	12
. •		gg	•- 42
		_	. <u>-</u> 43
	10.2.		43
			45
	10.3.		46
	10.5.	Tiggregute reports	
11	. Prog	gram development	1 7
	11.1.	Overview	47
			48
		· · ·	48
			48
			48
II.	GL	JIDE TO VISUAL BASIC CODE	١9
12	. Mod	lule freetext core	19
		······································	. 0 49
			19 49
			50
			50
			50 51

12	2.6. Sub initial_search	51
12	2.7. Sub attrib_search	52
12	2.8. Sub analyse_pd	52
12	2.9. Function remove_ignorable As String	52
	2.10Function readscore As Single	53
	2.11Function fuzzylink As Long	53
13. M	odule attrib	54
13	3.1. Global variables and constants	54
13	3.2. Sub init	54
13	3.3. Sub infile	54
13	3.4. Sub outfile	54
13	3.5. Function dissect2_options As String	55
13	3.6. Sub pd_search2	55
		55
14	1.1. Global variables and constants	55
	1.2. Sub init	56
14	4.3. Sub infile	56
14	4.4. Sub outfile	56
14	4.5. Sub check_all	56
14	l.6. Function in_list As Long	57
14	1.7. Function if_qualify As Boolean	57
14	l.8. Function if_dequalify As Boolean	57
_		57
	J F · · · · · · · · · · · · · · · · · · ·	57
	5.2. Global variables and constants	58
	\mathcal{E}	58
	5.4. Function expand As termlist	58
	5.5. Sub test	59
	5.6. Sub display	59
	5.7. Function add_termlists As termlist	59
	5.8. Function getlist As termlist	60
15	5.9. Function wordtermrefs_count As Long	60
16 N/I	adula nd	60
		60
	5.1. Global variables and constants	
	5.2. Sub check_compressed	61
	5.3. Sub remove_from_compressed	61
	5.4. Sub compress	61
	5.5. Function correct_attr As Boolean	62
	5.6. Sub show_all_2	62
	5.7. Function true_As Long)	62
16	5.8. Function Attr As String	62

	16.9. Function mean As String	. 63
	16.10Sub del_attr	. 63
	16.11Sub set_attr	. 64
	16.12Sub set_mean	. 64
	16.13Sub add_attr	. 64
	16.14Sub add_mean	. 64
	16.15Function part_nopunc As String	
	16.16Function part_punc_nospace As String	
	16.17Function matchpattern As Boolean	
	16.18Function matchposition As Boolean	
	16.19Function matchoption As Boolean	
	16.20Sub init_read	
	16.21Function st_type As Long	
	16.22Sub clear	
	16.23 Sub remove	
	16.24Function text As String	
	16.25 Sub set_text	
	16.26Function punct As String	
	16.27Function max As Long	
	16.28Function part_punc As String	
	5 · · · · · · · · · · · · · · · · · · ·	
17	. Module strfunc	69
	17.1. Global variables and constants	. 69
	17.2. Function get_date As String	. 69
	17.3. Function get_date_average As String	. 69
	17.4. Function words As String	
	17.5. Function in_set As Boolean	
	17.6. Function is_text As Boolean	
	17.7. Function numwords As Long	. 71
	17.8. Function is_acronym As Boolean	
	17.9. Function all_punc As Boolean	
	17.10Function matchindex As Single	
	17.11Function num_diff_char As Long	
	17.12Function dissect As String	
	17.13Function dissect2 As String	
	17.14Function is_numeric As Boolean	
	17.15Function phrase_match_pattern As Long	
	1 – –1	
18	. Module synonym	74
	18.1. Global variables and constants	. 74
	18.2. Sub infile	. 75
	18.3. Sub outfile	. 75
	18.4. Sub init	. 75
	18.5. Sub del	. 75
	18.6. Sub add	. 76

18.7. Sub add with acro	onym	76
	h_summary As String	
_	As String	
_	s Long	
	s Long	
_		
	y As Long	
10.141 unction s1_priorit	y 713 Dong	70
19. Module terms		78
19.1. Global variables an	d constants	78
	As Boolean	
_	d_termref As Long	
	As String	
	As String	
	As String	
17.7. I unedon adrio_su	713 Juliag	00
20. Module wordlist		80
20.1. Global variables an	d constants	80
20.2. Sub infile		81
20.3. Sub outfile		81
20.4. Sub init		81
•	st As String	
	st_OLD As Boolean	
	ordlist As Long	
	llist As Long	
20.10Function pos single	ewords As Long	83
	lewords As Long	
	ref As Long	
	ref As Long	
	vd As Long	
	termref As Long	
	n_singlewords As Boolean	
	n_doublewords1 As Boolean	
	n_doublewords2 As Boolean	
-	ch As String	
	As Boolean	
<u> </u>	ax As ignore_max()	
_		
	ords As String	
20.24Function initial_pro	ocess As String	86

21. Module in_out	87
21.1. Function filepath As filepath()	. 87
21.2. Function input_string As String	. 87
21.3. Function read_term As String	
21.4. Sub import_input_table	. 87
21.5. Sub do_input_table	. 88
21.6. Sub results_output	. 88
21.7. Sub do_text_file	. 89
22. Module maintenance	89
22.1. Global variables and constants	. 89
22.2. Sub init_read_attr_tables	. 89
22.3. Function read_attribute As String	. 90
22.4. Function make_std_term As String	
22.5. Function make_std_term_with_attr As String	. 91
22.6. Sub rm_attr	. 91
22.7. Sub delete_long_terms	. 91
22.8. Sub delete_superfluous_terms	. 91
22.9. Function find_similar_term As Long	. 92
22.10Sub make_wordlist	. 92
22.11Function count_t As Integer	. 92
22.12Sub term_remove_BATCH	. 92
22.13Sub term_remove_NEW	. 93
22.14Function read_code_oxmis As String	. 93
22.15Sub process_termlist	. 93
22.16Sub expand rightleft	. 94

Part I. GENERAL DESCRIPTION AND USER GUIDE

1. Overview

The The Freetext Matching Algorithm processes unstructured free text and produces a table of structured data elements (data type, attribute, value), as shown in Table 1. In order to do so it uses tables of Read and OXMIS terms, as well as several custom tables for detection of phrase patterns and synonyms.

Data type	Possible attributes	Value	Description
READ	Death mode:	Termref_uid of	Match to Read
	Deathcause,	matched Read term	diagnostic term (i.e.
	deathcause1a,		lettered chapter).
	deathcause2 etc.		Tests, family history,
	Others:		personal history,
	Family,		investigations and
	negfamily, query		administrative terms
	+ others		are currently not
			used.
DATE_full,	Death mode:	Date	Date in various
DATE_year,	deathdate,		formats.
DATE_time	certdate		
	Others:		
	admitdate,		
	followup, dob,		
	edd, lmp,		
	dateprev,		
	datenext		
DURA_yrs_,	duraprev,	Number	Duration in various
DURA_mths,	duranext,		formats.
DURA_wks_,	followup, age		
DURA_days			
LABS	gest, sysbp,	Numerical value or	Laboratory values.
	diabp,	'normal',	'gest' is gestational
	haemoglobin, mcv,	'abnormal', 'low',	age in weeks.
	pulse and others	'high'	
ATTR	family, negative,	none	If the text suggests
	query		that the Read Term
			does not refer to a
			definite diagnosis for
			this patient (e.g.
			"Death of mother",
			"Pneumonia
			possible")

Table 1: Structured data format

2. Analysis modes

The text can be analysed in different 'analysis modes' depending on the expected type of information. This can be selected automatically based on the Read code associated with the text.

Death searches for the cause of death and interprets 1a, 1b etc. as death certificate entries. Laboratory results are not extracted.

Pregnancy a duration given in weeks is interpreted as gestational age if it is less than 43 weeks.

Labtest a numerical value or 'normal', 'abnormal' etc. can be interpreted as the test result. This may be used for blood tests or clinical measures such as peak flow or pulse rate.

Normal / abnormal 'normal', 'abnormal', 'nad', 'positive' etc. can be interpreted as the investigation result, but numerical values cannot. This may be used for radiology reports.

Date only a single date is allowed in the output. This is used for Read codes such as 13XC.00 'Date of return from travel'.

Sicknote dates are regarded as medical certificate start or end dates.

3. Rationale for design of the system

The UK General Practice Research Database (GPRD) is a large database of primary care records and is an important source of clinical information for epidemiology and drug safety research. It contains details of consultations, diagnoses, test results, prescriptions and referrals. General practitioners (GPs) code important diagnoses using a structured clinical terminology. Currently the 'Read' clinical terminology is used, but OXMIS (Oxford Medical Information System) was used previously, and SNOMED-CT (Systematized Nomenclature of Medicine–Clinical Terms) will be used in the future. Additional information is entered in free text associated with the coded entries.

Our aim was to develop a natural language processing system to extract diagnoses as Read terms from free text in the GPRD, thus allowing researchers to combine information in coded and unstructured data in research studies using primary care data. We chose to develop our system independently rather than adapting an existing system so that we would have access to all the code and would be able to optimise its performance. Our eventual aim is to develop software suitable for use by doctors when entering data. This will enable the majority of clinical information to be coded at the time of data entry, with minimal cost on the doctor's time.

Our 'Freetext Matching Algorithm' uses manually entered lookup tables of phrases and synonyms, and simple semantic information from the Read terms themselves (e.g. negation) to identify appropriate Read terms for diagnoses stated in the text. The Read and OXMIS dictionaries were designed for coding by GPs and already incorporate variations in the way doctors may express common diagnoses. We manually created a synonym table to allow the program to interpret a greater range of alternative phrases.

The algorithm was developed by an iterative process. After writing the initial program, we used it to analyse samples of several hundred randomly chosen free text entries, and reviewed the output manually. As well as the final structured output, the program produced a detailed report of the intermediate stages of analysis to make it easier to find the root cause of any mistake. We modified the lookup tables and program code based on the results of each test, re-tested the program on the same sample to verify that the errors had been resolved, and then tested it on a new sample of texts. See section 11 on page 47 for further details of program development.

Clinical terminology

The algorithm was principally designed to encode diagnoses in the free text to terms in the Read Clinical Terminology, which is the system used for the existing coded entries in the GPRD. Apart from diagnoses, the Read terminology includes codes for other categories of information such as history, examination findings, procedures and test results. Our algorithm was designed to extract some of these entries but the main focus was on diagnoses.

When GPRD started collecting data from general practice computer systems in 1987, practices were using the OXMIS dictionary (OXford Medical Information System) to encode clinical entries. Practices switched over to the Read dictionary at varying dates in the 1990s. The current GPRD (in 2012) uses only Read terms (with OXMIS terms having been converted to the Read equivalents), but when we started developing the software in December 2003, GPRD contained a mixture of Read and OXMIS terms, with a total of 104,802 terms available.

3.1. Standardisation of Read/OXMIS terms

We standardised the wording of Read terms by replacing abbreviations such as 'a/n' (antenatal) with the full word, and removing phrases such as 'NEC' (not elsewhere classified) which would not be found in ordinary clinical text; the list of such replacements is in database table Read_Attr1 (subsubsection 5.4.2). If some Read terms became identical after this process of standardisation, only one of them was retained. We categorised each word in a Read term as positive, negative, optional or ignorable, using the Read_Attr2 table (subsubsection 5.4.3). For example, for the Read term K510000 'Cystocele without uterine prolapse', the word 'cystocele' would have to have a positive attribute, 'uterine prolapse' would have a negative attribute and 'without' would be ignored. We used these allocations to define which words in a Read term need to be present in the text in order for the term to be matched. For example, in order to match the Read term B723z00 'Benign neoplasm of bronchus or lung NOS', a phrase would only need to include one of the words 'bronchus' or 'lung'. Short words which would not alter the meaning of the term if omitted (e.g. 'of', 'or' and 'NOS' in the example), and words which influence the true / false status of nearby words but have no other meaning (e.g. 'lack of') were designated as ignorable and did not need to be present in the text.

Standardised Read/OXMIS terms were generated by function make_std_term in the maintenance module (subsection 22.4 on page 90) and stored in the std_term field of the Terms table.

3.2. Selection of terms

We manually defined a subset of terms which the algorithm was allowed to select. Terms with more than 5 non-ignorable words were excluded as they are too long and complex to match and are infrequently used. The final list contained 42,931 terms which the algorithm was allowed to select. Of these, 38,981 encoded medical diagnoses. This is particularly the case for Read Chapter 'T', which contains over 3000 terms describing specific (and often rare) external causes of injury, e.g. 'T546000 Sucked into jet - occupant of spacecraft injured'.

3.3. Why we included OXMIS terms

The OXMIS dictionary is no longer used by GPs to encode information, and these codes have been replaced by their Read equivalents in most recent version of GPRD. However, we retained OXMIS codes in our program because they provide additional ways of expressing common diagnoses, and in some cases the mapped Read term is not exactly equivalent. For example, Read contains the term K510000 'Cystocele without uterine prolapse', but there is no Read term for cystocele without a statement of uterine prolapse. However, OXMIS contains the lone term 'CYSTOCELE', and this would be the preferred match to an unqualified statement about cystocele in the text. More than one OXMIS term may map onto a single Read term, thus some precision is lost with code conversion. We therefore retained OXMIS terms in the algorithm, but the output can easily be converted to Read terms if required.

3.4. Adding new codes

Our system was designed to enable the easy addition of new codes, which may be useful for coding emerging diseases even before they are recognised in official coding terminologies. To demonstrate this concept, we created the terms 'Recently in hospital' and 'Rhabdomyolysis' because they were not included in Read or OXMIS, but can encode clinically useful information which may be present in free text.

4. Analysis sequence

Figure 1 gives an overview of the analysis sequence, which is described in more detail in the following sections.

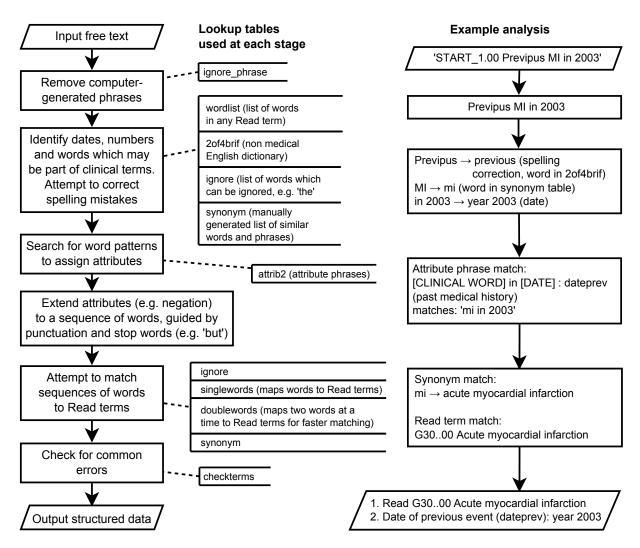


Figure 1: Overview of the steps involved in analysing a text, showing the lookup tables used at each stage and an example analysis

4.1. Sub main_termref

This Sub calls **main** (see below) with the appropriate analysis options based on the termref of the original Read term.

One of the options is **append**, which can be set to TRUE if the free text should be appended to the Read term text (to appear as it would on the doctor's computer). Text is not appended if the Read term type is LABS, DATE or SICKNOTE. The Read term is analysed separately, and the first interpreted value from the main text is removed if it is the same as that from the Read term alone or the existing termref and there is no attribute.

See subsection 12.4 on page 50 for technical details.

4.2. Sub main

Carries out the analysis of **instring** according to the analysis options. The results are stored in the arrays in module **pd** (see section 16 on page 60). If **debug_** is TRUE, the intermediate processes are documented in the global variable **debug_string** (see page 43). See subsection 12.4 on page 50 for technical details. The analysis sequence is as follows (see Figure 1):

- 1. Initialise the **readscore** function (because it stores previous results); (subsection 12.10 on page 53)
- 2. Meaningless computer-generated phrases (e.g. "Hide=N") are removed from the free text by **remove_ignore_phrases** (see subsection 20.23 and subsubsection 5.1.6). If the text appears to be from a structured data area, the function **wordlist.initial_process** (subsection 20.24) extracts the useful information and converts it to a form suitable for further analysis.
- 3. The words and punctuation are assigned to arrays (module **pd**; by Sub **pd.init_read**; see subsection 16.20.
- 4. The array of words is searched for dates, numbers, and entries in the synonym, ignore and wordlist tables. A data type is assigned to each word, which is **CLIN** (i.e. may be part of a Read term) for words in the synonym and wordlist tables. This search is carried out by (Sub **initial_search**; see subsection 12.6. If a word in the text does not match any common or medical word in the dictionaries, an attempt is made to correct spelling mistakes (subsection 4.4).
- 5. The procedure **attrib.pd_search2** uses the **attrib2** list (described on page 18) to find matching patterns, and attributes are assigned to phrases which match (see subsection 13.6).
- 6. The attributes are extended to nearby words according to certain rules in the program (e.g. a **negative** attribute is continued until a full stop, colon or the word 'but' is reached; see subsection 4.3).
- 7. The text is analysed in sequences of up to 5 words with the data type **CLIN**. The words may be adjacent or may have 'ignore' words in between, such as 'the', 'and' etc. This is carried out by Sub **attrib_search** (see subsection 12.7 on page 52).
- 8. Call codeanalyse_pd to attempt to match sequences of clinical words to Read terms (subsection 12.8 on page 52). The program tries to find a Read term which matches the largest possible number of adjacent words, using the synonym table to link alternative phrases with the same meaning. Each word or phrase in the text is mapped to an individual word or phrase in the Read term, so the order of words does not matter. Negative parts of the text must map to negative parts of the Read term.

- 9. Call **pd.compress** to filter to include only the structured data extracted (subsection 16.4 on page 61).
- 10. Call **pd.check_compressed** to check that each structured data element has an appropriate attribute and value for its data type (subsection 16.2 on page 61).
- 11. The output is condensed into a sequence of converted dates and Read terms with associated attributes. In some cases the output consists solely of an attribute, e.g. if the text consists of "father" then the output is **ATTR family** without a Read term.
- 12. Call **checkterms.check_all** for a final validity check for a selected set of Read terms (subsection 14.5 on page 56).

4.3. Negation

Negation detection is incorporated into the part of the program which detects other contexts such as past medical history, suspected conditions and family history. Words and phrases denoting negation are listed in the **attrib2** table, a table of phrase patterns for context detection (subsubsection 5.1.2 on page 18). These results are further processed by Visual Basic code to carry forward a negative attribute to incorporate all the terms that it applies to. The negative attribute persists through comma separated lists such as "no breathlessness, oedema, or chest pain", and stops on encountering a full stop, colon, semi-colon or dash, or on encountering a word signifying a new phrase such as "but", "has", "some", "slight", "seems" etc. (e.g. "not febrile slight abdominal pain"). This is implemented in the procedure **attrib_search** (subsection 12.7 on page 52).

4.4. Spelling correction

FMA initially checks each word in the text against a list of clinical words and common words. If an exact match is not found, an attempt is made to find the closest match according to a set of rules implemented in the functions **wordsearch** (subsection 20.19 on page 85). This function evaluates quantifies the difference between the text and dictionary words using the function **fuzzylink** (subsection 12.11 on page 53):

- Spelling must be exact if the word has fewer than 6 letters
- The first letter must be correct
- An 'error' is defined as a single letter omission or substitution, or exchange of two adjacent letters
- The text word can be shorter than the dictionary word, with at most one error if fewer than 10 letters or at most two errors if 10 or more letters
- The 'fuzzylink score' is defined as the position of the first error. If there are multiple possible matches with different fuzzylink scores, the match with the highest score is chosen (i.e. preferring the match with the error nearer the end of the word). If the highest

fuzzylink score is shared by two matches, neither is chosen, and the function returns that the text word is unknown (see Table 2).

Dictionary word Text word		Fuzzylink score
pneumonia	pnuemonia	3
pneumonia	pnuemoniae	2
pneumonia	pnuemoniaeg	No match
pneumonia	pnuemnoia	No match
staphylococcus	staphykococcuz	6
staphylococcus	staphykococcurs	No match

Table 2: Examples of 'fuzzylink' scores for matching text words to dictionary words using spelling correction

4.5. Scoring of candidate Read term matches

We wrote a function called **readscore** to grade the closeness of a match between a text phrase and the standardised version of a Read term (**std_term**). The function attempts to map each word or phrase in the text to a word or phrase in **std_term**, and vice versa, taking into account whether each word is negated, optional or can be ignored. Points are deducted from the readscore for each ignorable or negative word not matched, and for matching via synonyms rather than identical words.

FMA generates potential candidate matches for each phrase in the text of up to 7 words, and calculates the readscore for each one. The values of readscore can range from 0 to 100, an the minimum threshold for an acceptable match is set at 87. The match with the highest score above the threshold is chosen, unless a match has readscore greater than **threshold_high**, set at 91, in which case it is automatically accepted without an attempt to find other potential matches (in order to save processing time).

4.5.1. Technical details of readscore scoring system.

The function calculates the following measures of match quality. Each 'SCORE' measure is calculated on a word-by-word basis for the text and **std_term**. It is equal to 6 if the words in the text phrase and standardised Read term are identical; otherwise it takes the value of the 'priority' field in the synonym table (a value between 1 and 5) if the match is made via synonyms.

OKread number of non-ignorable true words or set of options in std_term matched -0.1 per unmatched non-ignorable word +0.5 per unmatched false word 1

¹This means for long texts and Read terms, it may be possible to have a match even if one of the negative words in the Read term is not matched (e.g. the Read term 'Pregnancy induced oedema+proteinuria without hypertension' matches "pregnancy induced oedema and proteinuria" with readscore 93.7).

SCOREread sum of scores divided by 6 for each word in **std_term** matched

TOTread number of non-ignorable words in standardised Read term

OKtext number of non-ignorable words in text matched

SCOREtext sum of scores divided by 6 for each text word matched

TOTtext number of non-ignorable words in text phrase

The readscore is then calculated thus:

$$Readscore = \max\left(100, \frac{63 \times OKread + 7 \times SCOREread}{TOTread} + \frac{52 \times OKtext + 5 \times SCOREtext}{TOTtext} - 27\right)$$

If the negation status changes in the middle of the text (e.g. "hypertension without proteinuria"), the corresponding words of the Read term must have the same true/false status for it to be considered a match. If the text contains the word 'left' or 'right', this is ignored unless the candidate Read term also contains 'left' or 'right', in which it is necessary for the sidedness to be the same. The function can be tested from the **Terms** table by following the instructions in subsubsection 10.2.2 on page 45. Examples of readscore for various potential matches are given in Table 3.

The readscore was developed empirically and the scoring weights are somewhat arbitrary; it will be refined in future versions of the program.

5. Database tables

5.1. Core tables

5.1.1. Terms table

A list of all Read and OXMIS terms used in the GPRD. It will need to be updated when new terms are used in the future. This table is used to derive the appropriate analysis mode and to test the text against candidate Read terms for conversion. Fields:

Termref GPRD term reference Uid

Code Read or OXMIS code

Term Original text version of term

Readcode For Read terms, this is the same as **Code**. For OXMIS codes, it is the Read code of the corresponding Read term. It enables the use of the Read hierarchy for term viewing and selection.

chap1 First character of **Readcode**, for fast filtering by the **terms2** form (see page 34).

chap2, chap3 Second and third characters of Readcode

Free text	Standardised	Raw	Readscore	Comments
phrase	Read/OXMIS	Read/OXMIS		
	term	term		
fractured left	fracture femur	FRACTURE	99.1	'Left' is ignored
femur		FEMUR		
right	left ventricular	Left ventricular	0	'Left' or 'right' in the text is
ventricular	failure	failure		not ignored if it is also in
failure				the Read term
mi	acute	Acute	96.0	'MI' is listed as a synonym
	myocardial	myocardial		of 'acute myocardial
	infarction	infarction		infarction' with priority 4
breast cancer	malignant	[X]Malignant	95.5	'Malignant neoplasm' is a
	neoplasm	neoplasm of		synonym for 'cancer'
	breast	breast		(priority 4)
cva	stroke and	Stroke and	93.9	'CVA' is a synonym for
	cerebrovascular	cerebrovascular		both 'stroke' and
	accident	accident		'cerebrovascular accident'
		unspecified		
no left	left post tib	O/E - L.post.tib.	99.5	Synonym table maps 'post'
posterior tibial	pulse absent	pulse absent		to 'posterior' and 'tib' to
pulse				'tibial'

Table 3: Examples of readscore calculated for potential matches between free text phrases and Read/OXMIS terms

Type Read term type:

D death

L investigation result which may have a numerical value

M medical (diagnostic) term (i.e. Read lettered chapter)

N investigation result which can only have a non-numerical value

P pregnancy

T time or date

S sick note

Attr Code describing whether each word of the Read term is true, false or ignorable (see page 34)

std_term standardised version of the Read term

Read TRUE if it is a Read term, FALSE if it is OXMIS.

Include TRUE means that the terms is used for text conversion output. This includes most of the Read lettered chapters and selected terms from immunisations, symptoms, laboratory results and physical examination. Many terms have been set to **Include**=FALSE, either manually if they are ambiguous, or automatically if they are too long.

5.1.2. Attrib2 table

Context patterns. Modified using form attrib2 (page 38). Fields:

w1, w2, w3, w4, w5 up to 5 words in the pattern. See Table 6 on page 40 for details.

p1, p2, p3, p4, p5 punctuation following the 5 words.

a1, **a2**, **a3**, **a4**, **a5** attribute to assign.

order search order. Lower numbered patterns can overwrite the changes made by higher numbered patterns.

death_only TRUE if this pattern is only used in 'Death' mode.

text for reference only; not used by program

date date pattern entered.

5.1.3. Synonym table

A manually generated list of similar words and phrases, modified using form **Terms2** (page 34). Fields:

\$1 word or phrase (up to 5 words) which might occur in free text

s1_num number of words in **s1**

\$2 word or phrase (up to 5 words) which might occur in Read term

s2_num number of words in **s2**

priority number coding the accuracy of the link (see page 36)

date date entry made

5.1.4. Checkterms table

This table lists 'qualifying' and 'dequalifying' strings for some termrefs. It has the following fields:

termref termref (link to **terms** table)

qualify comma separated list of qualifying words

dequalify comma separated list of dequalifying words

Some Read terms may appear in the text but may not apply to the current patient, according to the context. For example, "malaria" in the context of "prophylaxis" should not be converted to the Read term for malaria, or should have an attribute which shows that it is not a current diagnosis for this patient. The current version of the program does not have a specific attribute for 'prophylaxis', so in this case the word should simply be ignored.

Another example is "AF", which usually means "atrial fibrillation", but could also mean "anterior fontanelle" or something else. The program would convert this to 'atrial fibrillation' using the synonym table, which would be encoded as **READ 261645** (Atrial fibrillation). This termref is allowed only if the original text or Read term contains "ischaemic", "heart", "hypertens" etc. so that other instances of "AF" are not erroneuosly converted.

If a term has 'qualifying' words, then one of those words must be present in the original Read term or associated free text in order for the converted term to be allowed. If a qualifying word is not present, the Read term is removed from the output.

If a term has 'dequalifying' words, it is removed from the output if any of the dequalifying words is present. If both a qualifying and dequalifying word is present, the output is marked with the attribute **machinequery**, which marks it as requiring manual checking.

The table is edited using the form **checkterms** (see Figure 2).

5.1.5. Ignore table

This table consists of a single field (**word**) which lists 'ignorable' words and phrases (stopwords). These are words which frequently occur in medical notes but do not relay any important information. For example, the word 'of' is ignorable to enable 'injury of knee' to map to 'knee injury'. This table can be edited using the **ignore** form (see Figure 3).

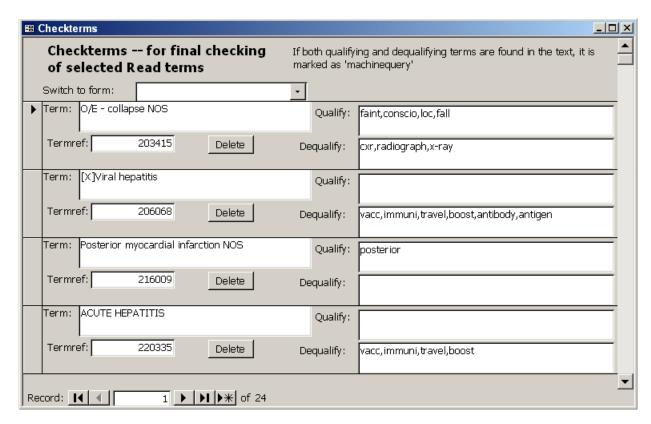


Figure 2: Checkterms form

Examples: 'and', 'as', 'at', 'became', 'becoming', 'by', 'caused', 'causing', 'complains of'

5.1.6. Ignore_phrase table

This table also has just one field (**text**) which lists *exact* phrases (including specific spacing and correct case) which are to be ignored because they are part of a structured data format. This format may be specific to VM or Vision; modifications to this table may be required if the program is to be used with other data sources. Words or phrases can be preceded by **START**_ to indicate that they apply only at the beginning of the free text string.

Examples:

Text	
Con: 0	
Episode=0	
Hide=N	
Location=Elsewhere	(non GMS)
START_1.00	
START_1.00 Episode	: 0
START_SUMMARY:	

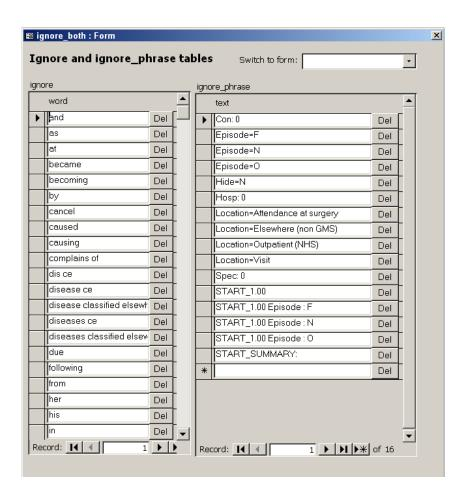


Figure 3: Form for editing the ignore and ignore_phrase tables

5.2. Machine-generated tables

These tables are generated by sub make_wordlist() in module maintenance. They are generated from the std_term of the subset of Read terms for which Include=TRUE.

5.2.1. Singlewords

Each termref contributes one row per non-ignorable word. The table has 3 columns:

words a single word which appears in a Read std_term

termref the termref in which the word appears

numwd the number of non-ignorable words in the **std_term**

5.2.2. Doublewords

This table is similar to **singlewords** except that the **words** column contains every pair of non-ignorable words that appears in a Read term, with each pair in alphabetical order. For example, Read term 279879 'Infective otitis externa due to erysipelas' would generate the following rows:

termref	numwd	words
279879	4	infective otitis
279879	4	externa otitis
279879	4	externa infective
279879	4	erysipelas externa
279879	4	erysipelas otitis
279879	4	erysipelas infective

5.2.3. Wordlist

This table has 2 columns:

words every word which occurs in a std_term

wordlength the number of letters in the word

It is used in conjunction with the **2of4brif** table (see subsubsection 5.4.1 on page 23). The actual lookup table is generated by the union of the two tables:

SELECT wordlist.words, wordlist.wordlength, TRUE As Clinical FROM wordlist UNION

SELECT [2of4brif].words, [2of4brif].wordlength, FALSE FROM [2of4brif] ORDER BY wordlength ASC, words ASC, Clinical ASC;

The list is sorted by **wordlength** and then by **words** alphabetically, enabling the program to search for a particular word and quickly find similar words of the same length.

Field name	Data type	Description		
id	Integer	text_uid or automatic id		
text	rrMemo	free text to be interpreted		
	(long string)			
termref	Integer	associated Read term		
checked	Boolean	whether manually checked		
read_missed	Integer	number of Read diagnoses not detected		
dates_missed	Integer	number of dates with attributes not detected		
labs_missed	Integer	number of lab results not detected		
comments	Text	comments entered during checking		
term_extra	Boolean	whether the converted term is more detailed		
		than the original term		
term_corr_happ	Boolean	whether analysis of the free text correctly shows		
		that the original Read term does not apply to		
		this patient		

Table 4: Input table fields

5.3. Input and output tables

The database contains tables which can be used to analyse a batch of texts and check the results.

Input Text files can be imported into this table, and it also stores individual texts added separately. See Table 4.

Output Output from analysis. See Table 5.

Debug This table stores the analysis reports generated from analysis of each individual text if the appropriate option is selected (see subsection 10.2 on page 43).

Reports A list of SQLs, descriptions and accuracy results based on manual checking of the program output. The queries can be modified and run from the form **reports** (see subsection 10.3 on page 46). Fields: **ID**, **description**, **sqltext**, **result**

File_location Fields **file type** and **path**. The path for 'Data' is the default entry in the data entry fields of form **batch** (see subsection 6.4 on page 27). The path for 'Wordlist' is for a temporary text file used by the program for storing lookup tables.

5.4. Maintenance

5.4.1. List of common English words: 2of4brif table

This is a publicly available list of common English words compiled by Alan Beale, download-able from http://wordlist.sourceforge.net/.

The Jan 2003 edition is used in this version of the Freetext Matching Algorithm. This list is used in conjunction with wordlist for the spell checker, to ensure that common non-medical words

Field name	Data type	Description	
id	Integer	links to id column of input table	
order	Integer	order of output row from a single text	
type	Text	data type (see Table 1)	
attribute	Text	attribute (see section 8)	
value	Text	termref, date or lab value	
extra	Text	Read term, if data type is READ	
auto_happ	Boolean	whether the algorithm considers that this Read	
		term is an event which happened to this patient	
		(i.e. attribute not 'family', 'negpmh', 'negative'	
		or 'query'). Positive for all dates with attribute	
		and all lab results.	
actual_happ	Boolean	whether Read term is correct and actually hap-	
		pened to this patient (based on manual review),	
		or whether the date or lab result is correct and	
		applies to this patient	
important	Boolean	can be manually set to FALSE if the term is a	
		duplicate; otherwise TRUE. If set to FALSE,	
		the term is not considered in calculations of sen-	
		sitivity or specificity.	
corr_attr	Boolean	whether the attribute is optimal	
corr_value	Boolean	whether the Read term is optimal	

Table 5: Output table fields

are not misinterpreted as mis-spelt medical words. The two fields are **words** and **wordlength**, which correspond to the fields in the **wordlist** table (see subsubsection 5.2.3 on page 22).

5.4.2. Read_attr1 table

This table gives exact phrases or patterns in Read terms which may need to be ignored or replaced in order to generate the **std_term**. Phrases can be removed or replaced (e.g. 'a/n' by 'antenatal'), and the patterns can apply only at the start or end of the Read term if necessary. Part of the table is reproduced below.

Raw_pattern	Replacement	0rder	Position	Comment
[x]		4	START	ICD-10 codes
[so]		5	START	Site of operation
other		6	START	
nos		7	END	
nec		8	END	
symptom		9	END	
not otherwise specified		10	END	
not elsewhere classified		11	END	
site not specified		12	END	
a/n	antenatal	13		
h/o	history of	14		

The Read_attr1 and read_attr2 tables can be modified using the form **read_attr**. Both tables are sorted by the **Order** column which must contain unique integers. The search order can be altered by rearranging these numbers.

5.4.3. Read attr2 table

This table consists of a list of rules for producing the Read attribute string. This denotes whether each word in the **std_term** version of the Read term is True (**T**), False (**F**), ignorable (**I**) or is an option (**0**) (e.g. 'Retained placenta or membranes' = **TOIO**). The following special codes can be used: #=number, *=text, ?=anything. Punctuation is treated as a word at this stage but is coded **P**; these letters are removed from the final attribute string because the **std_term** to which it refers does not have any punctuation. Here are some examples from this table:

Pattern	Attribute	0rder	Comment
* or *	OIO	1	
//*	OIOIO	2	
* / *	OIO	3	
#/#	TTITT	11	e.g. c6/c7
requires a *	TIT	12	
not yet *	IIF	13	
not yet * *	IIFF	14	
not signifying *	IIF	40	
, * neg	PFI	51	
not specific * *	IIFF	52	
not specif * *	IIFF	53	
without *	IF	54	

5.4.4. Oxmis_termref table

This table lists the termrefs of OXMIS terms (field: **termref**) and the Read terms to which they map (field: **read_termref**). More than one OXMIS term can map to a single Read term.

6. How to use the program

Open the form **freetext** (see Figure 4). This displays one text at a time with the results of the analysis. There is a window which displays an analysis report, which can be used to diagnose the problem if there is an error in the analysis. The error can be prevented in the future by modifying the terms, attributes or synonym tables, which are accessible via buttons on the freetext form.

6.1. Form freetext

This form cycles through the rows in the input table. The analysis report is stored in the debug table, and the output subform is based on the output table. The associated Read term is obtained by linking to the terms table.

6.2. Analysing a single text

Click Test new phrase. This will bring up a dialog box in which the phrase can be pasted or typed. Further dialog boxes will be brought up for analysis options:

- whether to use spelling correction
- the termref or type of the associated Read term

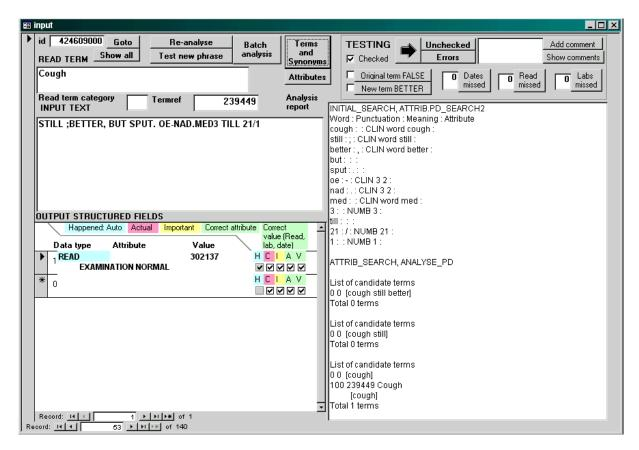


Figure 4: Freetext form

• whether to append the free text on the end of the Read term and analyse both together

The text and the analysis results are added to the **input** and **output** tables. The analysis report is added to the **debug** table, and displayed to the right of the freetext screen. To re-analyse the current text, click Re-analyse current phrase.

6.3. Viewing the results

- Click Goto in the top left-hand corner to go to a specific ID.
- Click Show all to make the form cycle through all texts (default).
- Click Show unckecked to cycle through all texts with 'checked'=FALSE.

6.4. Analysing a set of texts

Open the form **batch** (this can be done by clicking Batch analysis on the form **freetext**); see Figure 5.

There are two options for analysing a set of texts: either importing them to the input table and placing the structured output in the output table, or using text files. The former option allows the form **freetext** to be used to inspect the analysis results one text at a time.

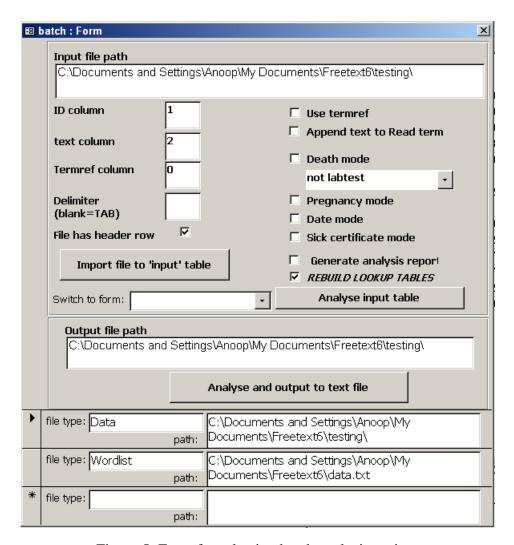


Figure 5: Form for selecting batch analysis options

6.5. Importing texts to the input table

Text ID and **termref** are optional. If the file does not contain either of these variables, set the relevant column to 0. Ids will be generated automatically if not provided. If IDs are provided, they must be unique. When a file is imported, existing data in the **input**, **debug** and **output** tables are erased.

6.6. Using text files

Type the full filepath of the input and output files in the boxes provided. The options to the right of the table apply when analysing the input table or when using text files. The output file format is tab delimited: **id**, **order**, **data type**, **attribute**, **value**. Note that a single input row can generate several output rows, which are numbered in the **order** field.

7. Examples of analysis

7.1. Normal mode

```
"re,pill on loestrin and antibiotics could she be pregnant? will wait 1 week before starting
ovran" →
 1 READ
                           283679 PREGNANT
                   query
 2 DURA wks
                           1
"wound still sloughy at the bottom, cleaned and dressed w idoflex and dd, see 2/7" \rightarrow
    READ
                             305620 WOUND(S)
 2 DURA_days followup
"160/90 SEE 1/12" \rightarrow
                             160
   LABS
                   sysbp
 2 LABS
                             90
                   diabp
 3 DURA mths followup
"warfarin 4mg od - inr 3.3 - rev 2/52" \rightarrow
    LABS
                   inr
                             3.3
 2 DURA wks followup 2
```

7.2. Append mode

The original Read or OXMIS term is in *italics*

ALLERGY "PENICILLIN RASH" \rightarrow

1 READ 305707 ALLERGY PENICILLIN

Osteoarthritis "right knee. Advised weight reduction, gentle exercise etc. Paracetamol for pain relief." \rightarrow

- Knee osteoarthritis NOS 1 READ 244091
- 2 READ 309078 Pain

Chest pain "CHEST WALL" \rightarrow

1 READ 309182 Chest wall pain

7.3. Death mode 'D'

```
"1a mi 1b coronary atherosclerosis 2 renal impairment, diabetes" \rightarrow
```

- READ deathcause1a 298318 Acute myocardial infarction
- 2 READ deathcause1b 298326 Coronary atherosclerosis
- 3 READ deathcause2 234604 Renal impairment
- 4 READ deathcause2 **303256 DIABETES**

"died on 25/7/04. cert at 18:30. R.I.P. Sudden unexpected death - Refer to coroner." \rightarrow

- **READ** DIED 302004
- 2 DATE full deathdate 25-Jul-2004
- 3 DATE time 18:30
- 4 READ 230556 Death
- 5 READ 296901 Referral to coroner

7.4. Lab test mode 'L'

```
Gamma - G.T. level "Original result: 'GGT' = 19(5 - 50)" \rightarrow
 1 LABS
                 19
```

Red blood cell distribution width "*** NUMERIC VALUE SUPPLIED: = 13.3 ***" \rightarrow 1 LABS 13.3

7.5. Investigation result mode 'N'

Urinalysis - general "nad" \rightarrow

1 LABS nad

7.6. Pregnancy mode 'P'

```
Antenatal care "28/40+4 no problems, fundus=dates, fmf, dipstick neg, BP 124/72" \rightarrow 1 LABS gest 28 2 LABS sysbp 124 3 LABS diabp 72 PREGNANT "34wks" \rightarrow 1 LABS gest 34
```

7.7. Sicknote mode 'S'

```
MEDICAL CERTIFICATE "6 month" →
1 DURA_mths sicknote 6
MED3 - doctor's statement "3 weeks injured ankle" →
1 DURA_wks_ sicknote 3
2 READ 218088 Other ankle injury
```

7.8. Time or date mode 'T'

```
Date ceased smoking "23.8.97" →

1 DATE_full date 23-Aug-1997

Patient date of birth "15 February 1945" →

1 DATE_full date 15-Feb-1945
```

8. Attributes

8.1. Read terms

deathcause1a, **deathcause1b**, **deathcause1c** Cause of death – death certificate categories; e.g. '1a) MI b) coronary atheroma' → 'MI' has attribute **deathcause1a**; 'coronary atheroma' is **deathcause1b**

deathcause1c

deathcause1

deathcause2

deathcause Specifically stated as cause of death; e.g. "Cause of death: bronchopneumonia"

negative Associated clinical term is negative, e.g. "not cancer"

family Clinical term is associated with family member, not patient e.g. "wife has cancer"

negfamily negative family history; e.g. "no family history of stroke"

pmh past medical history e.g. "asthma age 7"

negpmh negative past medical history e.g. "no previous MI"

query Uncertainty about diagnosis ('query' or 'rule out'), e.g. "rule out MI"

dueto previous condition was caused by this condition, e.g. "MI due to atherosclerosis"

causing this condition was caused by previous condition e.g. "Septicaemia complicated by renal failure"

8.2. Dates

certdate or time when death was certified

admitdate admission or readmission date

dischdate discharge date

deathdate death date or time

Imp last menstrual period

dob date of birth (date of birth is not available in GPRD for confidentiality reasons. However it may be useful for verification exercises requiring record linkage, such as linking to death certificates or the mother-baby link.)

edd expected date of delivery

datenext date refers to next Read term (e.g. "1990 stroke")

dateprev date refers to preceding Read term (e.g. "MI in 1982")

followup follow up date

sicknote any date in a medical certificate entry (may be start or end date of certificate)

Only **certdate** and **deathdate** are allowed to be times. If the program is not operating in death mode, no attempt is made to extract times. This is to reduce the risk of a number (e.g. a test result) being incorrectly interpreted as a time.

8.3. Duration

duranext duration refers to next Read term

duraprev duration refers to preceding Read term

followup follow up time (e.g. "see in 3 months")

age e.g. "this 40-year-old man"

ageprev age at event relating to previous Read term, e.g. "diagnosed with asthma aged 10"

sicknote e.g. "MED3 1 week"

8.4. Lab tests

Note that laboratory results are not extracted in 'Death' analysis mode.

calcium

cholestesterol

cobalamin Vitamin B12

creatinine

diabp, sysbp Blood pressure. The program recognises a format such as '150/80' without 'blood pressure' stated explicitly, but only if the systolic pressure is higher than diastolic and both are in sensible ranges (sysbp 80–230, diabp 40–150)

esr Erythrocyte sedimentation rate

fbc Full blood count

ferritin

folate

gest Gestational age (duration in weeks, less than 43. In 'pregnant' mode, the program will interpret any duration in weeks as gestational age, as long as it does not have another attribute, and there no different duration in the text. Fractions are ignored by the function **strfunc.get_date** which converts durations into a structured format, e.g. "32/40 + 6" is converted to '32 weeks'.)

glyhb HbA1c

haemoglobin

hdl HDL cholesterol

inr International normalised ratio

Idl LDL cholesterol

mcv Mean cell volume

pefr Peak flow ('predicted' or 'best' peak flow is ignored)

platelets

pulse pulse rate in beats per minute, must be within the range 20 to 300

tetrathyroid Thyroxine, T4

trithyroid T3

tsh Thyroid stimulating hormone

triglycerides

urea

wbc White blood cells, leucocytes (may apply to blood, urine or other fluids, depending on associated Read term)

The function **pd.correct_attr** controls whether an attribute is correct for a particular meaning, except for **LABS** data type where this check is not used. It is possible to introduce a new **LABS** attribute without modifying the program code.

9. How to modify the algorithm tables

9.1. Form terms2: terms

The table of Read Terms is used for three purposes:

- 1. To decide the analysis options for the current text, based on its associated termref
- 2. To enable the free text to be appended to the text of the Read Term, in order to produce a complete statement which is similar to what the doctor would have seen when using the practice management system. This applies when using the analysis option 'Append'.
- 3. To derive the list of terms to which text can be converted (those with Include=TRUE).

The form terms 2 displays the terms table and allows manipulation of the synonym table. By default it displays the entire table but it can be filtered on term, **termref** or **std_term** (standardised term).

9.2. Form terms2: synonyms

The table of synonyms is used for three purposes:

- 1. Searching for candidate text in s1 to see if it is possibly part of a clinical term (from sub freetext_core.initial_search).
- 2. Generating a variation of the free text by substituting s1 components by their s2 links (function **list.expand**).

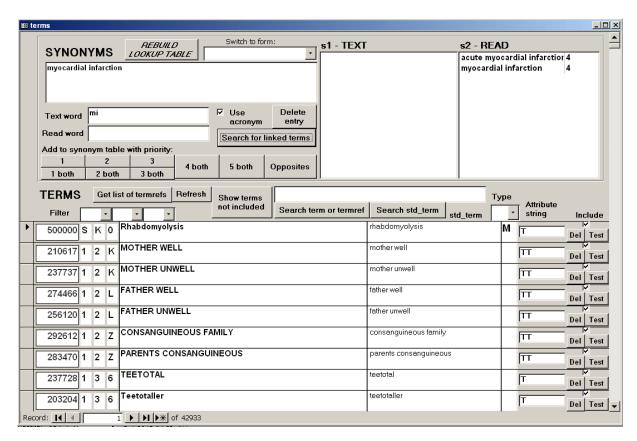


Figure 6: Form terms2

3. Trying to match a Read term segment to part of the free text, as part of a test of match accuracy (function **freetext_core.readscore**). This comparison is between the original free text segment (including ignorable words) and the Read term.

9.2.1. Data entry fields

Text word word or phrase to search for in unstructured text

Read word word or phrase to search for in Read term

Use acronym terms such as 'mi – myocardial infarction' will also be added as 'm i – myocardial infarction'.

9.2.2. Buttons

Delete entry deletes the link between Text word and Read word

Search for linked terms searches synonym table for s2-READ links to the entry in Text word, and also s1-TEXT links to the entry in Read word, and displays both sets of results. In the results the s1-TEXT terms are not directly linked to the s2-READ terms, but the s1-TEXT terms are linked to the Read word and s2-READ to Text word.

1, 2, 3 adds the match between Text word and Read word with the selected priority

Opposites adds the match with a priority of -100

1 both, 2 both etc. adds the match and also the same match with Read word and Text word swapped around.

Rebuild lookup tables regenerates the temporary text file used for rapid loading of the lookup tables. This needs to be done before analysing text, if any changes have been made to the tables.

9.2.3. How to add a new synonym

- Type the text phrase in the Text word box (lower case, with one space between words, no punctuation).
- Type the standardised Read phrase to which it will match in the Read word box.
- Click one of the buttons (e.g. 4, 5 etc.) under 'Add to synonym table with priority' to add the link to the table. If the link already exists, it will be over-written with the new priority.
- Just before analysing the next text, click Rebuild lookup tables to ensure that all the changes are implemented.

Priorities

- **5** exact match e.g. 'chronic obstructive pulmonary disease' ↔ 'copd'; the match is automatically made both ways.
- **4** almost exact match e.g. 'abnorm' \leftrightarrow 'abnormal'; the match is automatically made both ways.
- **3** moderate match (e.g. text phrase is mis-spelt or is more specific than Read phrase); e.g. 'b pne' → 'bronchopneumonia'; 'carcinoma' → 'malignant neoplasm'
- 2 non-standard abbreviation or distorted form; possible one-way match (Read phrase is wider than text phrase); e.g. 'rsi' → 'repetitive strain injury'
- 1 loosely associated (Read phrase much wider than text phrase); e.g. 'foot' \rightarrow 'lower limb'
- **-100** Opposite; e.g. 'left' \neq 'right', 'finger' \neq 'toe'

When searching for the best Read term match, links with higher priority are used where possible.

When the function **list.expand** searches on s1 for alternative words, the search text has been stripped of 'ignorable' words, so for example if the free text contained 'A and E', the search text would be 'a e'. This means that for any synonym link involving 'a and e' there should be a corresponding link with 'a e'. This additional match is made automatically, with priority 1, whenever a synonym link is added 'both ways'.

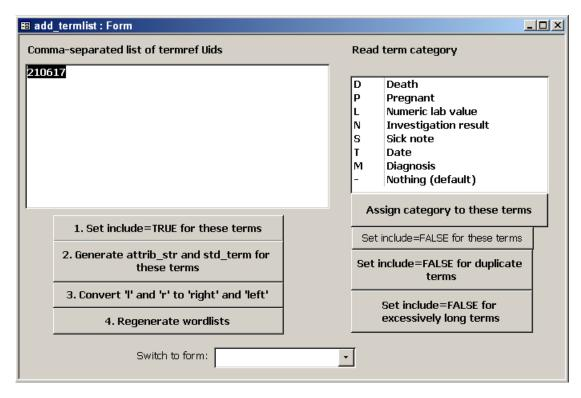


Figure 7: Form add_termlist

9.3. Form add termlist

Used for setting the read term type, and adding terms for conversion (see Figure 7).

9.3.1. Set Include=TRUE for a single term

- 1. In the terms2 form, tick the Include check box for each term to add.
- 2. Open add_termlist and click 4. Regenerate wordlists.

After setting Include=FALSE using the Delete button on the terms2 form, there is no need to regenerate the wordlists.

9.3.2. Set Include=TRUE for a set of terms

- 1. Either paste a list of the termref Uids (comma separated) in the text box, or use the **Terms2** form and filter it to show only the required terms, then click Get list of termrefs.
- 2. Click Set include=TRUE for these terms.
- 3. If these terms have blank std_term or attribute strings, click
 - 2. Generate attrib_str and std_term for these terms | then
 - 3. Convert 'I' and 'r' to 'right' and 'left'

- 4. Click 4. Regenerate wordlists. This regenerates the **singlewords** and **doublewords** tables using the **std_term** in the
- 5. 'Compact and repair' the database using the main Microsoft Access menu. This should be carried out regularly, and especially after modifying a large amount of data.
- 6. After setting Include=TRUE for a large number of terms, run the following procedures:
 - a) Set Include=FALSE for duplicate terms
 - b) Set Include=FALSE for excessively long terms.

9.3.3. Set the Read term category for a set of terms

- 1. Generate the set of termlist Uids as in step 1 above.
- 2. Click on the Read term category to set. 'Nothing' sets the category to blank.
- 3. Click Assign category to these terms

9.3.4. To regenerate the terms table

Once **std_term** and **attrib_str** have been generated for all the terms, there would be no reason to change them unless an error is discovered. However if it is necessary, it can be done by deleting any termrefs in the box, then clicking buttons [2], [3], and [4] in order. Generating the **attrib_str** and **std_term** for the entire table takes about 30 minutes.

9.4. Form attrib2

The form **attrib2** displays the contents of the **attrib** table, which contains a list of word patterns which are used to derive the context of Read terms, lab results and dates (see Fig. fig:attrib2form). The boxes and buttons at the top are used to enter new terms. Existing terms can be edited directly in the main body of the form. The Filter list button can be used to restrict the patterns displayed to particular attributes or search positions for ease of use.

The attribute search takes place *after* detection of dates and durations but *before* analysis of Read terms. However, words which might form part of a Read term are marked with data type **CLIN**. Lab results are extracted during the attribute search. Some attributes are further manipulated by the core program.

Each row of the **attrib2** table contains up to 5 words with punctuation, and the attributes to which they map.

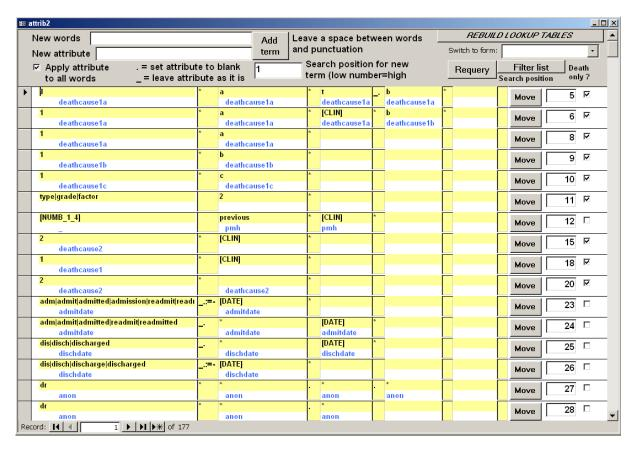


Figure 8: Form for editing the attrib2 table

9.4.1. **Buttons**

Add term adds a new pattern with words and attributes as in the appropriate boxes (see below for format)

Requery refreshes the query for the form

Filter list brings up a dialog box asking which attribute to filter by. Type in the attribute and click OK (* can be used as a wildcard; e.g. 'death*, would search for 'deathcause1a', 'deathdate' etc.).

Move brings up a dialog box asking for the new search position of the pattern. Type the new position or 999 to delete the pattern. On clicking OK, the patterns are re-arranged automatically.

Rebuild lookup tables regenerates the temporary text file used for rapid loading of the lookup tables. This needs to be done before analysing text, if any changes have been made to the tables.

9.4.2. Format of attribute patterns

The pattern can match up to 5 words. For each word you can specify a choice of words or data types which are acceptable for the match. If a data type rather than a specific word is given, it must be in square brackets (see Table 6).

Example or code	Meaning
*	Any word or punctuation
thisword	Specific word: 'thisword'
this that [NUMB]	Either 'this', 'that' or a number
2	Specific number: 2
[CLIN]	Any word which might be part of a Read term
[IGNO]	An ignorable word, e.g. 'and', 'as', 'at', 'by'
[NUMB]	Any word with data type 'number', which in-
	cludes some lab results such as 'normal'
[NUMB_70_230]	Number between 70 and 230
[DATE]	Date in any format
[DATE_full]	Full date
[DATE_year]	Year
[DURA]	Duration in any format
[DURA_wks_]	Durations in weeks
[ATTR attribute]	Any word with specified attribute

Table 6: Attribute patterns

Punctuation is shown in the small boxes to the immediate right of the word. The asterisk (*) is a wildcard character which meany that any punctuation, or blank is acceptable. Underscore (_) represents no punctuation. For other punctuation elements, if the punctuation is part of the pattern, it is accepted. For example, if the pattern is _:= then ':', '=', ':=' or no punctuation would be allowed.

Attributes can be assigned to each of the words in the pattern. The following special codes can also be used:

anon Anonymise; do not analyse this part of the text (e.g. if it may contain the name of a doctor, patient or hospital)

ignore Ignore

normalrange Ignore any following lab values unless they have their own attribute **possiblity** Ignore any following diagnoses unless they have their own attribute

- _ (underscore) Retain current attribute
- (full stop) Set attribute to blank

DATATYPE attribute Set attribute to attribute and data type to **DATATYPE** (e.g. **LABS inr**; **DURA_wks_ followup**)

The *search position* is the order in which the patterns are used; those with higher search positions are used first. Attributes of patterns which are used later (i.e. with lower numbers) can overwrite attributes set by earlier patterns.

The death only check box means that this pattern is only used if the text is being analysed in 'death' mode.

9.4.3. Data entry fields

To add an attribute: type the text in the top text box, and the attributes below it. Leave a space between each word and punctuation.

New words type in the words for the new pattern, leaving one space between each word and the next, or a word and punctuation (e.g. tsh * [NUMB])

Apply attribute to all words (check box) tick if all the words in the pattern have the same attribute, and type the attribute once only in the 'new attribute' box.

New attribute either word by word or just one for all words. Attributes can only be entered as one word using this system. If an entry is to have two words (e.g. 'LABS tsh'), where the first word is the data type and the second is the attribute, it has to be altered manually in the form after first entering it using the automatic system.

Search position Search position for new term. If this position is already taken, the existing patterns are moved out of the way to make room.

9.4.4. How to add a new pattern for an existing attribute

- Type in the pattern in the 'New words' box. Leave a space between words and punctuation. Use the codes described above.
- Type in the new attribute, with one space between words. If the new pattern has the same attribute for all words, tick the check box apply attribute to all words.
- If the rule should set the data type as well as the attribute, modify the entry in the attribute table afterwards.

For example, "chol [NUMB]" \rightarrow LABS cholesterol:

- 1. Add attribute: words = 'chol * [NUMB]'; new attribute = **cholesterol**, Apply attribute to all words = TRUE; Search position = whatever desired
- 2. Scroll down the form (or use filter list) to find the new pattern, and change the second attribute entry from **cholesterol** to **LABS cholesterol**. This entry corresponds to **[NUMB]**, the actual value of the lab result.

9.4.5. How to add a new attribute

- Add the attribute pattern using the attrib2 form as described above.
- For data type LABS this is all that is required. For other data types, modify the function correct attr in module pd to allow the new attribute for that particular data type.
- Modify the program code if it is necessary to set the attributes in a way which is not possible using the **attrib** table.

9.5. Other tables

The other core tables have simple data entry forms corresponding to their names; please see the appropriate paragraph in subsection 5.1.

checkterms see subsubsection 5.1.4 on page 19.

ignore, **ignore**_**phrase** see subsubsection 5.1.5 on page 19.

Read_attr1, **Read_attr2** see subsubsection 5.4.2 on page 25.

10. Testing the algorithm

10.1. Using the freetext form

The **freetext** form can be used to analyse a single text or check the results of a set of texts in turn. For a general guide to using this form, see subsection 6.1 on page 26. This section describes the data fields for recording conversion accuracy.

Each output data element has the following check boxes, which correspond to fields in the output table (see Table 5 on page 24):

Happened: auto For READ terms, this is whether the program thinks the event actually happened to this patient, as evidenced by the attribute. It is negative if the attribute is 'negative', 'family', 'query', 'negfamily', 'negpmh'. This variable is set by sub **results_output** (see subsection 21.6 on page 88) and can not be altered manually from the form. For dates, this is TRUE if the date has an attribute. For Lab results it is always TRUE.

Happened: actual This is initially set to be the same as 'Happened: auto' but can be altered manually. If it does not correspond to 'Happened: auto' it means the computer has made an error.

Important Whether this output entry should be ignored because it is a duplicate. This is set to TRUE as default.

Correct attribute For READ terms, whether the attribute is the best possible choice. Default=TRUE. (If the attribute is completely wrong it might also affect 'Happened: actual'.) Dates and Lab results are considered to be wrong if the attribute is wrong.

Correct value For READ terms, whether the chosen Read term is the most specific and accurate term available. Default=TRUE. If the choice is completely wrong, 'Happened: actual' should also be set to FALSE.

There are also several fields in the input table (see also Table 4 on page 23):

Comments Click the button to add a comment.

Read missed, Dates missed, Labs missed Number of pieces of data not detected in each category. Click the buttons to increase the number by 1.

Original term false If the original term did not apply to this patient as evidenced by the free text (e.g. Read term 'DEATH' with free text 'of mother').

New term better Whether the new term combining the original Read term and free text is more specific than the original Read term (see subsection 7.2 on page 29 for examples).

10.2. Analysis reports

10.2.1. Overall analysis

Module freetext_core contains a global variable 'debug_string', which can be used to store an analysis report if this option is chosen. When analysing a single text using the freetext form interface, the program automatically uses the debug option, and when analysing a batch of texts from the input table or a text file, this option is switched off to save time.

Various functions add entries to debug_string to document the stages of analysis. Line breaks are inserted by appending ASCII character 13 then character 10. This example is based on the following free text:

"another hospital admission- still having daily symptoms and using salbutamol ++++. To increase symbicort to 200/6 2pufbd and rev 1m if no improvement. Man /plan discussed."

The analysis report contains the following items (only selected portions of the analysis report are shown, to save space):

- 1. Heading INITIAL_SEARCH, ATTRIB.PD_SEARCH2
- 2. Attribute patterns which match to the text (show attrib phrase 'Matches to:' text phrase). Example:

```
Attrib phrase (search position 424): 1|[ATTR followup] 2|[DURA]|[DATE]*
Matches to: rev 1
```

Utility: shows which attribute patterns were used and the text they recognised. If a context is detected incorrectly, this part of the report shows whether the context was detected in

the first place. Modification or addition of patterns to the attribute table might reduce errors seen at this stage.

3. Listing of arrays in module pd, containing words, punctuation, attribute and meaning in separate arrays. This listing is after the words have been given provisional data types, and the attributes have been allocated according to the arrays. Example:

```
Word : Punctuation : Meaning : Attribute
another : : CLIN another :
hospital : : CLIN 3 2 :
admission : - : CLIN 3 2 :
still : : IGNO : ignore
having : : WORD having :
daily : : WORD daily :
symptoms : : CLIN 2 1 :
```

Utility: 'Word' column shows text after remove_ignore_phrases and initial_process. 'Meaning' shows initial allocation of data types, particularly dates (function str-func.get_date is called to try to extract a date from every sequence of up to 5 words). 'Attribute' shows the result of attrib.pd_search2 i.e. after recognition of patterns using the attribute table.

- 4. Heading ATTRIB_SEARCH, ANALYSE_PD
- 5. Show each sequence of words of data type 'CLIN' (possibly with 'IGNO' or 'NUMB' words in between) tested i.e. words which might be part of a Read term. Each section headed 'List of candidate terms' is the record of a single call to the function 'bestmatch' (see subsection 15.3 on page 58). This function is called with a sequence of up to 8 contiguous words from the text, and returns the match with the highest readscore or the first match found with readscore higher than threshold_high. If a Read match is found, the report contains the readscore, termref Uid, Read term text, and the text to which it matches. Example of listing:

```
List of candidate terms
0 0
    [another hospital]
    [another hosp ]
0 0
    [another hospital care ]
    [another hosp l ]
0 0
Total 3 terms
List of candidate terms
0 0 [another]
Total 0 terms
List of candidate terms
    [hospital admission]
100 309362 HOSPITAL ADMISSION
          [hospital admission]
```

Total 1 terms

Utility: Shows which sequences of words were chosen for conversion to Read terms (sub freetext_core.analyse_pd). Shows which alternative texts were generated by using the synonym table. Shows the converted text from which the Read term match was made, and the readscore (calculated with reference to the original text). Errors at this stage might be reduced by adding or editing synonym entries.

6. Listing of pd arrays, now containing linked Read termref Uids alongside text. Example:

```
Word : Punctuation : Meaning : Attribute
another : : CLIN another :
hospital : : READ 309362 100 :
admission : - : READ 309362 100 :
still : : READ 309362 100 :
having : : WORD having :
:
and : : IGNO : ignore
rev : : WORD rev : followup
1 : : DURA_mths 1 : followup
m : : : followup
if : : WORD if : followup
no : : IGNO : possibility
```

Utility: shows the original text which was linked to a Read term.

- 7. Heading: PD.COMPRESS, PD.CHECK_COMPRESSED
- 8. Listing of pd arrays, now containing one row per structured data element. Ignore the 'Word' and 'Punctuation' columns at this stage the original text entry is no longer used by the program. Example:

```
Word: Punctuation: Meaning: Attribute another: READ 309362 100: hospital: DURA_mths 1: followup
```

Utility: useful for checking the effect of the sub pd.check_compressed (see subsection 16.2 on page 61), which rejects attributes and/or the data elements themselves if they do not make sense.

10.2.2. Readscore

The form **terms2** contains a button <u>Test</u> next to every term which can be used to test the readscore function (see subsection 12.10 on page 53). This calls up a dialog box in which you can enter text which the Read term will be scored against. The procedure involves initialising the arrays as for a normal analysis. However, rather than trying out possible Read term matches, only the term of interest is used, and the score is calculated.

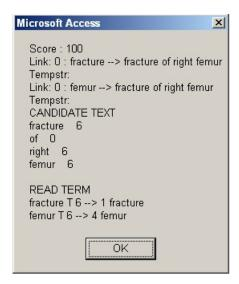


Figure 9: Dialog box displaying results of readscore test for the text "fracture of right femur" against the OXMIS term 'FRACTURE FEMUR' (Figure 9). The **std_term** is 'fracture femur'. The word 'right' in the text is ignored as long as there is no word 'left' in the Read term.

The score is based mostly on the proportion of non-ignorable words in the candidate text mapped to a word in the Read term and vice versa, with a few extra points available for the priority of synonym matches, and whether ignorable words were mapped also (see subsection 4.5 on page 15). The result is displayed in a dialog box, showing the link made to each word of the original text and the Read term (Figure 9).

The readscore is interpreted in view of the following thresholds, which are declared as constants in the module **list** (section 15):

threshold_high = 91; if match with this readscore is found, the program does not search for other matches.

threshold = 87; minimum readscore for a satisfactory match. The maximum score is 100 for a perfect match.

10.3. Aggregate reports

The **reports** form provides a convenient way to organise a set of queries and calculations to give an overall report of the algorithm performance. The data is stored in the table **reports**, which has the following fields:

ID autonumber

sqltext Either:

 An SQL 'SELECT COUNT' query which returns the answer in a variable called result

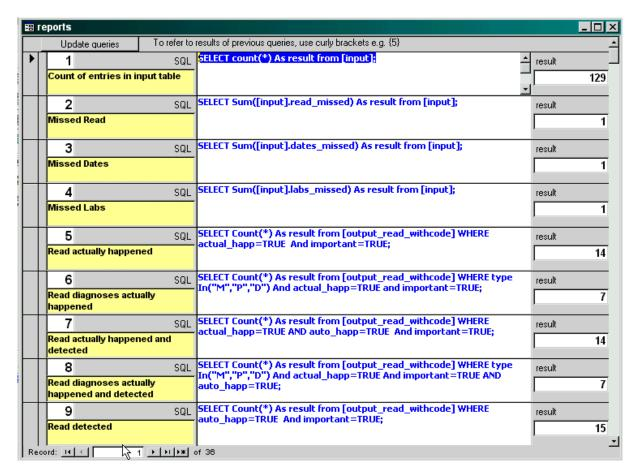


Figure 10: Reports form

• A calculation using the results of other queries. The formula must start with '=', and references to previous results must be enclosed in braces { }.

result Output from the sqltext query or calculation

description Description of the outcome variable

The 'reports' report displays the ID, description and results from the **reports** table, in a format suitable for printing. When the report is opened, it prompts for analysis options and a description of the test sample, which are then displayed in the report.

11. Program development

11.1. Overview

A computer program (freetext3.mdb) was developed to extract structured information from free text entries associated with death entries. The output was in the form of Read Clinical Terms with an associated context flag denoting the death certificate category of the diagnosis, or whether it was due to another condition, whether it was uncertain ('query') or negative or referred to someone other than the patient ('family'). Dates and times were also extracted. The

algorithm was tested on a random sample of texts containing 625 diagnoses, and it converted 86% to the correct Read Term and context flag.

The program was further developed in July-November 2005 for use with other types of free text and extract information on referrals and hospitalisations. This documentation refers to the current version of the program: freetext10.mdb.

11.2. Major changes

11.2.1. Information extracted

Symptoms, examination findings, tobacco and alcohol consumption, immunisations, hospitalisation and referrals. (Therapeutic procedures and contraception are currently not converted to Read terms).

11.2.2. User interface

Forms re-designed for ease of use, and to make it easy to view the intermediate results of analysis, and add attribute patterns and synonyms to increase accuracy in the future.

11.2.3. Changes made to increase speed

- 1. All tables are now loaded into RAM before analysis. Lists are searched using direct reference to sorted lists held in arrays, rather than using SQL to access the database tables. A further change made in Jan 2006 was to export all the lookup tables to a text file, which is quicker to load. It will also make it possible to produce an 'end-user' version of the program which does not use database tables at all. The text file has to be regenerated after making any changes to the tables.
- 2. A new table 'doublewords' was added, which consists of all pairs of two words which appear in Read terms, and their associated termref Uids. Previously the program would generate a set of termref Uids from each individual word, and then calculate the intersection of the two sets in order to generate the list of termref Uids present in both words.
- 3. The old wordlist table was renamed 'singlewords'. A new 'wordlist' table was generated which contained just a list of all the words in the Read terms, and was used for initial spelling correction.
- 4. A modified function enabling single character spelling mistakes in long words to be corrected.

Part II. GUIDE TO VISUAL BASIC CODE

The source code is licensed under under the GNU General Public License Version 3. The Visual Basic documentation was produced using the 'Documentation' Visual Basic program (included with the source code for this project) which extracts comments, arguments and function calls from Visual Basic code and produces documentation using IATEX.

12. Module freetext_core

Main subs and functions for the program

12.1. Global variables and constants

Const wordmatchthreshold = 0.73 (used by readscore)

debug_string – String (stores analysis report for an individual text, when running in debug mode)

death – Boolean (whether Read term implies death)

gest – Boolean (whether Read term refers to weeks gestation)

spell – Boolean (*whether to use spelling correction*)

12.2. Sub init_all

Initialises all the arrays from the data text file. If filepath is not provided, it is obtained from the table 'file_location'. Arrays must be loaded in the same order that they are saved in the file.

Arguments: filepath – String (Optional)

Subs and functions called: attrib.infile subsection 13.3 on page 54

synonym.infile subsection 18.2 on page 75 wordlist.infile subsection 20.2 on page 81

terms.infile subsection 19.2 on page 78

checkterms.infile subsection 14.3 on page 56

freetext_core.outfile_all subsection 12.3 on page 50

Called by: in_out.filepath subsection 21.1 on page 87

in_out.do_input_table subsection 21.5 on page 88

in_out.do_text_file subsection 21.7 on page 89

12.3. Function outfile all As Boolean

Initialise all lookup arrays from database tables, and (if dont_export is False or not given) save them to a text file. The text file is specified in the table file_location, with the [file type] of 'Wordlist'. The value returned is whether or not the new file was successfully generated.

```
Arguments: filepath – String (Optional)
dont_export – Boolean (Optional)

Subs and functions called: attrib.init subsection 13.2 on page 54
synonym.init subsection 18.4 on page 75
wordlist.init subsection 20.4 on page 81
terms.init subsection 19.4 on page 79
checkterms.init subsection 14.2 on page 56
attrib.outfile subsection 13.4 on page 54
synonym.outfile subsection 18.3 on page 75
wordlist.outfile subsection 20.3 on page 81
terms.outfile subsection 19.3 on page 79
checkterms.outfile subsection 14.4 on page 56

Called by: freetext_core.init_all subsection 12.2 on page 49
maintenance.make_wordlist subsection 22.10 on page 92
```

12.4. Sub main_termref

If append = True, text is appended to Read term (to appear as it would on the doctor's computer)

```
Arguments: instring – String

Termref – Long

spell_ – Boolean (Optional)

debug_ – Boolean (Optional)

append_term – Boolean (Optional) (ByVal)

Subs and functions called: terms.read_type subsection 19.7 on page 79

terms.std_term subsection 19.8 on page 80

strfunc.in_set subsection 17.5 on page 70

freetext_core.main subsection 12.5 on page 51

pd.mean subsection 16.9 on page 63

strfunc.dissect2 subsection 17.13 on page 73

pd.Attr subsection 16.8 on page 62

pd.remove subsection 16.23 on page 67

Called by: in_out.filepath subsection 21.1 on page 87

in_out.do_input_table subsection 21.5 on page 88
```

in_out.do_text_file subsection 21.7 on page 89

12.5. Sub main

```
Main analysis, using all the options
Arguments: instring – String (ByVal)
     death_ – Boolean (Optional)
     pregnant_ - Boolean (Optional)
     debug_ – Boolean (Optional)
     labtest – String (Optional)
     spell – Boolean (Optional)
     date_only - Boolean (Optional)
     termstring - String (Optional)
     append_term - Boolean (Optional)
     sicknote - Boolean (Optional)
Subs and functions called: freetext_core.readscore subsection 12.10 on page 53
     wordlist.remove_ignore_phrases subsection 20.23 on page 86
     pd.init_read subsection 16.20 on page 66
     freetext_core.initial_search subsection 12.6 on page 51
     attrib.pd_search2 subsection 13.6 on page 55
     pd.show_all_2 subsection 16.6 on page 62
     freetext_core.attrib_search subsection 12.7 on page 52
     freetext_core.analyse_pd subsection 12.8 on page 52
     pd.compress subsection 16.4 on page 61
     pd.check_compressed subsection 16.2 on page 61
     checkterms.check_all subsection 14.5 on page 56
Called by: freetext_core.main_termref subsection 12.4 on page 50
```

in_out.filepath subsection 21.1 on page 87

in_out.do_input_table subsection 21.5 on page 88

in_out.do_text_file subsection 21.7 on page 89

12.6. Sub initial search

Analyses pd for Read terms, synonyms, attributes and dates

Arguments: debug_ - Boolean (Optional)

```
Subs and functions called: pd.max subsection 16.27 on page 68
     pd.part_nopunc subsection 16.15 on page 65
     strfunc.get_date subsection 17.2 on page 69
     pd.part_punc_nospace subsection 16.16 on page 65
     pd.add_mean subsection 16.14 on page 64
     synonym.get_search_summary subsection 18.8 on page 76
     pd.text subsection 16.24 on page 67
     wordlist.ignorable subsection 20.20 on page 85
```

```
pd.add_attr subsection 16.13 on page 64
strfunc.is_numeric subsection 17.14 on page 74
wordlist.wordsearch subsection 20.19 on page 85
pd.set_text subsection 16.25 on page 68
```

Called by: freetext_core.main subsection 12.5 on page 51

12.7. Sub attrib_search

Assigns attributes to actual read terms, dates etc.

```
Arguments: debug_ – Boolean (Optional)
```

```
Subs and functions called: pd.max subsection 16.27 on page 68
```

```
pd.Attr subsection 16.8 on page 62
strfunc.in_set subsection 17.5 on page 70
pd.mean subsection 16.9 on page 63
pd.text subsection 16.24 on page 67
pd.punct subsection 16.26 on page 68
pd.set_attr subsection 16.11 on page 64
```

Called by: freetext_core.main subsection 12.5 on page 51

12.8. Sub analyse_pd

Analyses pd after the initial search; attempts to convert terms into Read codes.

```
Arguments: debug_ - Boolean (Optional)

labtest - String (Optional)
```

Subs and functions called: strfunc.in_set subsection 17.5 on page 70

```
pd.mean subsection 16.9 on page 63
pd.Attr subsection 16.8 on page 62
pd.max subsection 16.27 on page 68
pd.punct subsection 16.26 on page 68
pd.text subsection 16.24 on page 67
list.bestmatch subsection 15.3 on page 58
pd.set_mean subsection 16.12 on page 64
strfunc.words subsection 17.4 on page 70
pd.set_attr subsection 16.11 on page 64
```

Called by: freetext_core.main subsection 12.5 on page 51

12.9. Function remove_ignorable As String

Removes ignorable words from a phrase. Requires one space between words; no punctuation

```
Arguments: instring – String (ByVal)
     remove_right_left - Boolean (Optional)
Subs and functions called: strfunc.numwords subsection 17.7 on page 71
     strfunc.dissect2 subsection 17.13 on page 73
     wordlist.ignorable subsection 20.20 on page 85
     strfunc.in_set subsection 17.5 on page 70
Called by: list.getlist subsection 15.8 on page 60
     synonym.add subsection 18.6 on page 76
```

12.10. Function readscore As Single

Produces a score based on the accuracy and completeness of match between free text (from partdata) and candidate Read term. Score between 0 and 100

```
Arguments: pd_start - Long
     pd_fin - Long
     Termref - Long
     debug_ – Boolean (Optional)
     clear_memory - Boolean (Optional)
Subs and functions called: terms.std_term subsection 19.8 on page 80
     strfunc.numwords subsection 17.7 on page 71
     pd.part_nopunc subsection 16.15 on page 65
     terms.attrib_str subsection 19.9 on page 80
     pd.Attr subsection 16.8 on page 62
     strfunc.dissect2 subsection 17.13 on page 73
     synonym.trylink_2 subsection 18.9 on page 76
     strfunc.words subsection 17.4 on page 70
     pd.text subsection 16.24 on page 67
     pd.true_subsection 16.7 on page 62
     strfunc.in_set subsection 17.5 on page 70
     wordlist.ignorable subsection 20.20 on page 85
Called by: freetext_core.main subsection 12.5 on page 51
```

list.getlist subsection 15.8 on page 60

12.11. Function fuzzylink As Long

Whether the two words are almost the same (maximum one character difference). Assume the first character is the same and they differ in length by at most 1. Gives a score (letter position of difference, zero if too different). See sec spelling formore in formation.

```
ref_word - String
test_word - String
```

none

wordlist.wordsearch subsection 20.19 on page 85

13. Module attrib

13.1. Global variables and constants

```
Const maxattrib = 400
w(5, maxattrib) - String
p(5, maxattrib) - String
a(5, maxattrib) - String
death_only(maxattrib) - Boolean
numwd(maxattrib) - Long
order(maxattrib) - Long (for debug purposes only)
num - Integer
```

13.2. Sub init

Initialises arrays for attribute search

Arguments: none

Subs and functions called: attrib.dissect2_options subsection 13.5 on page 55

Called by: freetext_core.outfile_all subsection 12.3 on page 50

13.3. Sub infile

Inputs everything from filenumber 1

Arguments: none

Subs and functions called: none

Called by: freetext_core.init_all subsection 12.2 on page 49

13.4. Sub outfile

Outputs arrays to filenumber 1

Arguments: none

Subs and functions called: none

Called by: freetext_core.outfile_all subsection 12.3 on page 50

13.5. Function dissect2_options As String

Counts the options and puts it at the front for future use by the dissect2 function when using these words: i.e. 3\word\another\option.

Arguments: instring – String

Subs and functions called: none

Called by: attrib.init subsection 13.2 on page 54

13.6. Sub pd_search2

Death=true means include death certificate terms. Search by attrib term rather than by word in original text. Searches pd using attrib2 table; results are added to attribute fields of pd. See subsection 4.3 for description of negation detection.

```
Arguments: debug_ - Boolean (Optional) death - Boolean (Optional)
```

```
Subs and functions called: pd.max subsection 16.27 on page 68
```

```
pd.matchpattern subsection 16.17 on page 65
pd.set_attr subsection 16.11 on page 64
pd.set_mean subsection 16.12 on page 64
strfunc.dissect2 subsection 17.13 on page 73
pd.text subsection 16.24 on page 67
pd.part_punc_nospace subsection 16.16 on page 65
```

Called by: freetext_core.main subsection 12.5 on page 51

14. Module checkterms

Checks for occurence (or not) of words in the text to validate or invalidate some termrefs

14.1. Global variables and constants

```
Const maxcheckterms = 100
Termref(maxcheckterms) - String
Qualify(maxcheckterms) - String
Dequalify(maxcheckterms) - String
used - Long (number of entries)
```

14.2. Sub init

Loads entries from checkterms table into arrays

Arguments: none

Subs and functions called: none

Called by: freetext_core.outfile_all subsection 12.3 on page 50

14.3. Sub infile

Inputs everything from filenumber 1

Arguments: none

Subs and functions called: none

Called by: freetext_core.init_all subsection 12.2 on page 49

14.4. Sub outfile

Outputs arrays to filenumber 1

Arguments: none

Subs and functions called: none

Called by: freetext_core.outfile_all subsection 12.3 on page 50

14.5. Sub check_all

Carries out the actual checking

```
Arguments: checkstring - String
debug_ - Boolean (Optional)
sicknote - Boolean (Optional)
death - Boolean (Optional)
date_only - Boolean (Optional)
```

Subs and functions called: pd.max subsection 16.27 on page 68

```
pd.mean subsection 16.9 on page 63
pd.set_attr subsection 16.11 on page 64
pd.Attr subsection 16.8 on page 62
pd.remove subsection 16.23 on page 67
strfunc.dissect2 subsection 17.13 on page 73
checkterms.in_list subsection 14.6 on page 57
```

checkterms.if_qualify subsection 14.7 on page 57
checkterms.if_dequalify subsection 14.8 on page 57

Called by: freetext_core.main subsection 12.5 on page 51

14.6. Function in_list As Long

Returns the position of the termref in the table

Arguments: in_termref - Long

Subs and functions called: none

Called by: checkterms.check_all subsection 14.5 on page 56

list.expand subsection 15.4 on page 58 **list.display** subsection 15.6 on page 59

14.7. Function if_qualify As Boolean

Whether one of the qualifying terms is present in the text

Arguments: pos – Long checkstring – String

Subs and functions called: strfunc.dissect2 subsection 17.13 on page 73

Called by: checkterms.check_all subsection 14.5 on page 56

14.8. Function if_dequalify As Boolean

Whether one of the dequalifying terms is present in the text

Arguments: pos – Long checkstring – String

Subs and functions called: strfunc.dissect2 subsection 17.13 on page 73

Called by: checkterms.check_all subsection 14.5 on page 56

15. Module list

15.1. User-defined data types

termlist

Data elements:

```
Termref(maxtermlist) - Long
words(maxtermlist) - String
score(maxtermlist) - Single
num - Long (number of terms in termlist)
```

15.2. Global variables and constants

```
Const maxtermlist = 50 (maximum number of terms to consider)
Const threshold_high = 91 ((for readscore - don't analyse further))
Const threshold = 87 ((for readscore - minimum))
```

15.3. Function bestmatch As String

Output is the termref of the best Read term match and associated readscore

```
Arguments: pd_start - Long
    pd_fin - Long
    debug_ - Boolean (Optional)

Subs and functions called: terms.exact_read_termref subsection 19.6 on page 79
    pd.part_nopunc subsection 16.15 on page 65
    pd.text subsection 16.24 on page 67
    list.getlist subsection 15.8 on page 60
    list.display subsection 15.6 on page 59
    list.expand subsection 15.4 on page 58
```

Called by: freetext_core.analyse_pd subsection 12.8 on page 52

15.4. Function expand As termlist

For each term in in_list, generate a new term by using abbreviations or synonyms. Search maximum 5 words at a time, starting with longer matches. Can expand from s1->s2 but not the other way round because s1 words might be more specific

```
Arguments: in_list - termlist
    pd_start - Long (Optional)
    pd_fin - Long (Optional)
    leeway - Long (Optional)

Subs and functions called: checkterms.in_list subsection 14.6 on page 57
    strfunc.numwords subsection 17.7 on page 71
    strfunc.words subsection 17.4 on page 70
    synonym.sl_pos subsection 18.11 on page 77
    synonym.sl_priority subsection 18.14 on page 78
    synonym.s2 subsection 18.13 on page 78
```

list.getlist subsection 15.8 on page 60 list.add_termlists subsection 15.7 on page 59 synonym.sl subsection 18.13 on page 78

Called by: list.bestmatch subsection 15.3 on page 58

15.5. Sub test

Arguments: phrase – String pd_start - Long (Optional) pd_fin - Long (Optional) **leeway** – Long (Optional)

Subs and functions called: pd.max subsection 16.27 on page 68

wordlist.init subsection 20.4 on page 81 terms.init subsection 19.4 on page 79 pd.init_read subsection 16.20 on page 66 list.display subsection 15.6 on page 59 list.getlist subsection 15.8 on page 60

Called by: in_out.filepath subsection 21.1 on page 87

15.6. Sub display

Writes the contents of termlist to the debug window

Arguments: in_list – termlist

Subs and functions called: checkterms.in_list subsection 14.6 on page 57

in_out.read_term subsection 21.3 on page 87

Called by: list.bestmatch subsection 15.3 on page 58

list.test subsection 15.5 on page 59

15.7. Function add termlists As termlist

Arguments: t1 – termlist

t2 – termlist

Subs and functions called: none

Called by: list.expand subsection 15.4 on page 58

15.8. Function getlist As termlist

If no words retrieved, try with left/right removed (AFTERWARDS). Leeway can be set to zero or 1 (if it is OK to select terms which have one more word than 'words') – currently has a fixed setting of leeway=0. Removal of ignorable words – this should be checked using remove_ignorable prior to using this function.

```
Arguments: words - String (ByVal)

pd_start - Long (Optional)

pd_fin - Long (Optional)

leeway - Long (Optional)
```

Subs and functions called: freetext_core.remove_ignorable subsection 12.9 on page 52

```
strfunc.numwords subsection 17.7 on page 71
wordlist.pos_singlewords subsection 20.10 on page 83
wordlist.pos_doublewords subsection 20.11 on page 83
freetext_core.readscore subsection 12.10 on page 53
wordlist.wordlist_termref subsection 20.15 on page 84
strfunc.words subsection 17.4 on page 70
wordlist.dbl_termref subsection 20.13 on page 84
wordlist.termref_in_doublewords1 subsection 20.17 on page 85
wordlist.termref_in_doublewords2 subsection 20.17 on page 85
```

Called by: list.bestmatch subsection 15.3 on page 58

list.expand subsection 15.4 on page 58 **list.test** subsection 15.5 on page 59

15.9. Function wordtermrefs_count As Long

Arguments: word – String

Subs and functions called: wordlist.pos_singlewords subsection 20.10 on page 83

Called by: none

16. Module pd

Stores words, punctuation and attributes in arrays for analysis

16.1. Global variables and constants

```
Const \ \textbf{maxpartdata} = 1000 \\ \textbf{partdata\_used} - Long
```

```
partdata(maxpartdata) - String
punc(maxpartdata) - String (punctuation)
attrib(maxpartdata) - String (attribute 'e.g. negative, family etc.)
meaning(maxpartdata) - String (meaning)
```

16.2. Sub check compressed

Use after sub compress. If date_only, if more than 1 date the output is 'machinequery'. Converts gestation age (duration in weeks) into 'LABS' - gest. Checks that there is only one gestational age. Checks that sysbp is greater than diabp. Checks that dateprev and datenext refer to a clinical event

```
Arguments: maybe_pregnant - Boolean (Optional)
labtest - String (Optional)

Subs and functions called: strfunc.words subsection 17.4 on page 70
pd.Attr subsection 16.8 on page 62
pd.remove subsection 16.23 on page 67
pd.set_attr subsection 16.11 on page 64
terms.true_term subsection 19.5 on page 79
strfunc.dissect2 subsection 17.13 on page 73
pd.set_mean subsection 16.12 on page 64
strfunc.in_set subsection 17.5 on page 70
pd.mean subsection 16.9 on page 63
pd.remove_from_compressed subsection 16.3 on page 61
```

Called by: freetext_core.main subsection 12.5 on page 51

16.3. Sub remove_from_compressed

Removes all entries with a certain attribute (Imp etc.) if there is a risk it might be wrong.

```
Arguments: attr_to_remove - String (Optional) (ByVal)
type_to_remove - String (Optional) (ByVal)

Subs and functions called: pd.remove subsection 16.23 on page 67
strfunc.dissect2 subsection 17.13 on page 73
pd.mean subsection 16.9 on page 63
```

Called by: pd.check_compressed subsection 16.2 on page 61

16.4. Sub compress

Converts pd into a single list of entries. Used at the end of interpretation.

Arguments: none

Subs and functions called: pd.Attr subsection 16.8 on page 62

strfunc.in_set subsection 17.5 on page 70
pd.mean subsection 16.9 on page 63
pd.set_mean subsection 16.12 on page 64
pd.correct_attr subsection 16.5 on page 62

pd.set_attr subsection 16.11 on page 64

pd.remove subsection 16.23 on page 67

Called by: freetext_core.main subsection 12.5 on page 51

16.5. Function correct_attr As Boolean

Whether the attribute at this position is appropriate

Arguments: pos – Long

Subs and functions called: strfunc.dissect2 subsection 17.13 on page 73

pd.mean subsection 16.9 on page 63

strfunc.in_set subsection 17.5 on page 70

pd.Attr subsection 16.8 on page 62

Called by: pd.compress subsection 16.4 on page 61

16.6. Sub show_all_2

Prints the whole of pd to the debug window

Arguments: none

Subs and functions called: none

Called by: freetext_core.main subsection 12.5 on page 51

16.7. Function true_ As Long)

Arguments: pos - Long

Subs and functions called: pd.Attr subsection 16.8 on page 62

Called by: freetext_core.readscore subsection 12.10 on page 53

16.8. Function Attr As String

Arguments: pos – Long

Subs and functions called: none

Called by: freetext_core.main_termref subsection 12.4 on page 50 freetext_core.attrib_search subsection 12.7 on page 52 freetext_core.analyse_pd subsection 12.8 on page 52 freetext_core.readscore subsection 12.10 on page 53 checkterms.check_all subsection 14.5 on page 56 pd.check_compressed subsection 16.2 on page 61 pd.compress subsection 16.4 on page 61 pd.correct_attr subsection 16.5 on page 62 pd.true_ subsection 16.7 on page 62 synonym.trylink_2 subsection 18.9 on page 76

terms.init subsection 19.4 on page 79

in_out.results_output subsection 21.6 on page 88
in_out.do_text_file subsection 21.7 on page 89

maintenance.delete_long_terms subsection 22.7 on page 91
maintenance.make_wordlist subsection 22.10 on page 92

maintenance.process_termlist subsection 22.15 on page 93

16.9. Function mean As String

Arguments: pos – Long

Subs and functions called: none

Called by: freetext_core.main_termref subsection 12.4 on page 50

freetext_core.attrib_search subsection 12.7 on page 52

freetext_core.analyse_pd subsection 12.8 on page 52

 $\textbf{checkterms.check_all} \ subsection \ 14.5 \ on \ page \ 56$

 $\textbf{pd.check_compressed} \ subsection \ 16.2 \ on \ page \ 61$

pd.remove_from_compressed subsection 16.3 on page 61

pd.compress subsection 16.4 on page 61

pd.correct_attr subsection 16.5 on page 62

in_out.results_output subsection 21.6 on page 88

in_out.do_text_file subsection 21.7 on page 89

16.10. Sub del_attr

Arguments: pos – Long

Subs and functions called: none

Called by: none

16.11. Sub set attr

Sets an attribute at a particular position in pd.

```
Arguments: new_attribute - String pos - Long
```

Subs and functions called: none

```
Called by: freetext_core.attrib_search subsection 12.7 on page 52 freetext_core.analyse_pd subsection 12.8 on page 52 attrib.pd_search2 subsection 13.6 on page 55 checkterms.check_all subsection 14.5 on page 56 pd.check_compressed subsection 16.2 on page 61 pd.compress subsection 16.4 on page 61
```

16.12. Sub set mean

Subs and functions called: none

```
Called by: freetext_core.analyse_pd subsection 12.8 on page 52 attrib.pd_search2 subsection 13.6 on page 55 pd.check_compressed subsection 16.2 on page 61 pd.compress subsection 16.4 on page 61
```

16.13. Sub add_attr

If there is already an attribute of any type at this position, exit sub

```
Arguments: new_attribute - String
pos_start - Long
pos_fin - Long (Optional)
ignore_if_already - Boolean (Optional)
```

Subs and functions called: none

Called by: freetext_core.initial_search subsection 12.6 on page 51

16.14. Sub add_mean

If there is already an meaning of any type at this position, exit sub

```
Arguments: new_meaning - String
pos_start - Long
pos_fin - Long (Optional)
ignore_if_already - Boolean (Optional)
```

Subs and functions called: none

Called by: freetext_core.initial_search subsection 12.6 on page 51

16.15. Function part nopunc As String

Partdata text only (no punctuation)

```
Arguments: start – Long (Optional) fin – Long (Optional) (ByVal)
```

Subs and functions called: pd.max subsection 16.27 on page 68

```
Called by: freetext_core.initial_search subsection 12.6 on page 51
    freetext_core.readscore subsection 12.10 on page 53
    list.bestmatch subsection 15.3 on page 58
    synonym.trylink_2 subsection 18.9 on page 76
    maintenance.make_std_term_with_attr subsection 22.5 on page 91
```

16.16. Function part_punc_nospace As String

Includes punctuation but no spaces either side of punctuation

Subs and functions called: pd.max subsection 16.27 on page 68

Called by: freetext_core.initial_search subsection 12.6 on page 51 attrib.pd_search2 subsection 13.6 on page 55

16.17. Function matchpattern As Boolean

Whether a set of up to 5 words or meanings (w1-w5) with punctuation (p1-p5) match a set of entries in partdata

```
Arguments: partdata_pos - Long
```

```
w1 - String
```

p1 – String

w2 – String

p2 - String

w3 – String

```
p3 – Stringw4 – Stringp4 – Stringw5 – Stringp5 – String
```

Subs and functions called: pd.matchposition subsection 16.18 on page 66

Called by: attrib.pd_search2 subsection 13.6 on page 55

16.18. Function matchposition As Boolean

Word can represent either partdata text, or meaning if enclosed in []. Different data types and punctuation can be separated by |

```
Arguments: partdata_pos - Long
word - String (ByVal)
punct - String (ByVal)
```

Subs and functions called: strfunc.dissect2 subsection 17.13 on page 73 pd.matchoption subsection 16.19 on page 66

Called by: pd.matchpattern subsection 16.17 on page 65

16.19. Function matchoption As Boolean

Match meaning / words

```
Arguments: partdata_pos - Long
word - String (ByVal)
punct - String (ByVal)
```

Subs and functions called: strfunc.dissect subsection 17.12 on page 73 strfunc.words subsection 17.4 on page 70 pd.text subsection 16.24 on page 67

Called by: pd.matchposition subsection 16.18 on page 66

16.20. Sub init_read

Initialises partdata and punc using instring. Also converts: + -> 'and', -> 'fracture'

Arguments: instring – String

```
Subs and functions called: pd.clear subsection 16.22 on page 67 pd.st_type subsection 16.21 on page 67 strfunc.is_numeric subsection 17.14 on page 74
```

Called by: freetext_core.main subsection 12.5 on page 51

list.test subsection 15.5 on page 59

maintenance.read_attribute subsection 22.3 on page 90

maintenance.make_std_term_with_attr subsection 22.5 on page 91

16.21. Function st type As Long

Arguments: instring – String

Subs and functions called: strfunc.is_text subsection 17.6 on page 71

strfunc.is_numeric subsection 17.14 on page 74

Called by: pd.init_read subsection 16.20 on page 66

16.22. Sub clear

Arguments: none

Subs and functions called: none

Called by: pd.init_read subsection 16.20 on page 66

16.23. Sub remove

Removes data from specified positions

Arguments: pos1 – Long pos2 – Long (Optional)

Subs and functions called: none

Called by: freetext_core.main_termref subsection 12.4 on page 50

checkterms.check_all subsection 14.5 on page 56

pd.check_compressed subsection 16.2 on page 61

pd.remove_from_compressed subsection 16.3 on page 61

pd.compress subsection 16.4 on page 61

16.24. Function text As String

Arguments: position – Long

Subs and functions called: none

Called by: freetext_core.initial_search subsection 12.6 on page 51

freetext_core.attrib_search subsection 12.7 on page 52
freetext_core.analyse_pd subsection 12.8 on page 52

freetext_core.readscore subsection 12.10 on page 53
attrib.pd_search2 subsection 13.6 on page 55
list.bestmatch subsection 15.3 on page 58
pd.matchoption subsection 16.19 on page 66
wordlist.init_ignore subsection 20.5 on page 82
in_out.input_string subsection 21.2 on page 87
in_out.import_input_table subsection 21.4 on page 87
in_out.do_input_table subsection 21.5 on page 88

16.25. Sub set_text

Arguments: new_text - String

position-Long

Subs and functions called: none

Called by: freetext_core.initial_search subsection 12.6 on page 51

16.26. Function punct As String

Arguments: position – Long

Subs and functions called: none

Called by: freetext_core.attrib_search subsection 12.7 on page 52

freetext_core.analyse_pd subsection 12.8 on page 52

16.27. Function max As Long

Arguments: none

Subs and functions called: none

Called by: freetext_core.initial_search subsection 12.6 on page 51

freetext_core.attrib_search subsection 12.7 on page 52

freetext_core.analyse_pd subsection 12.8 on page 52

attrib.pd_search2 subsection 13.6 on page 55

checkterms.check_all subsection 14.5 on page 56

list.test subsection 15.5 on page 59

pd.part_nopunc subsection 16.15 on page 65

pd.part_punc_nospace subsection 16.16 on page 65

pd.part_punc subsection 16.28 on page 69

in_out.results_output subsection 21.6 on page 88

in_out.do_text_file subsection 21.7 on page 89

16.28. Function part punc As String

Includes punctuation with a space either side of punctuation

Subs and functions called: pd.max subsection 16.27 on page 68

Called by: maintenance.read_attribute subsection 22.3 on page 90

17. Module strfunc

Various functions for manipulating strings

17.1. Global variables and constants

Const $max_wd = 30$

17.2. Function get_date As String

Attempts to convert a string into a date

Arguments: s – String get_time – Boolean (Optional)

Subs and functions called: $strfunc.in_set$ subsection 17.5 on page 70

strfunc.dissect2 subsection 17.13 on page 73
strfunc.get_date_average subsection 17.3 on page 69

Called by: freetext_core.initial_search subsection 12.6 on page 51

17.3. Function get_date_average As String

Provides a replacement for first number (s1) from phrases such as 2-3 weeks, 5-6 days etc. average duration is used, rounded UP (no decimal places).

Arguments: s1 – String s2 – String

Subs and functions called: none

Called by: strfunc.get_date subsection 17.2 on page 69

17.4. Function words As String

Assume one space between words, and no spaces at the beginning

```
Arguments: phrase - String (ByVal)
start - Long
numwd - Long (Optional)
finish - Long (Optional)
```

Subs and functions called: strfunc.dissect2 subsection 17.13 on page 73 strfunc.numwords subsection 17.7 on page 71

Called by: freetext_core.analyse_pd subsection 12.8 on page 52
freetext_core.readscore subsection 12.10 on page 53
list.expand subsection 15.4 on page 58
list.getlist subsection 15.8 on page 60
pd.check_compressed subsection 16.2 on page 61
pd.matchoption subsection 16.19 on page 66
synonym.trylink_2 subsection 18.9 on page 76
wordlist.init subsection 20.4 on page 81
wordlist.pos_doublewords subsection 20.11 on page 83
in_out.results_output subsection 21.6 on page 88
in_out.do_text_file subsection 21.7 on page 89
maintenance.read_attribute subsection 22.3 on page 90
maintenance.make_wordlist subsection 22.10 on page 92

17.5. Function in_set As Boolean

Whether target is one of a, b, c, d, e etc. stops when it encounters the first empty string

Arguments: Target – String

- \mathbf{a} String
- **b** String
- **c** String (Optional)
- **d** String (Optional)
- **e** String (Optional)
- **f** String (Optional)
- **g** String (Optional)
- **h** String (Optional)
- i String (Optional)
- **j** String (Optional)
- **k** String (Optional)
- 1 String (Optional)

Subs and functions called: none

Called by: freetext_core.main_termref subsection 12.4 on page 50
freetext_core.attrib_search subsection 12.7 on page 52
freetext_core.analyse_pd subsection 12.8 on page 52
freetext_core.remove_ignorable subsection 12.9 on page 52
freetext_core.readscore subsection 12.10 on page 53
pd.check_compressed subsection 16.2 on page 61
pd.compress subsection 16.4 on page 61
pd.correct_attr subsection 16.5 on page 62
strfunc.get_date subsection 17.2 on page 69
strfunc.is_numeric subsection 17.14 on page 74
in_out.results_output subsection 21.6 on page 88

17.6. Function is_text As Boolean

Whether a string represents text instead of numbers

Arguments: instring – String

Subs and functions called: none

Called by: pd.st_type subsection 16.21 on page 67 strfunc.phrase_match_pattern subsection 17.15 on page 74 maintenance.read_attribute subsection 22.3 on page 90

17.7. Function numwords As Long

Counts the number of words in a string

Arguments: instring – String (ByVal)

Subs and functions called: none

Called by: freetext_core.remove_ignorable subsection 12.9 on page 52

freetext_core.readscore subsection 12.10 on page 53

list.expand subsection 15.4 on page 58

list.getlist subsection 15.8 on page 60

strfunc.words subsection 17.4 on page 70

strfunc.is_acronym subsection 17.8 on page 72

strfunc.phrase_match_pattern subsection 17.15 on page 74

synonym. add subsection 18.6 on page 76

synonym.add_with_acronym subsection 18.7 on page 76

synonym.trylink_2 subsection 18.9 on page 76

maintenance.read_attribute subsection 22.3 on page 90

17.8. Function is acronym As Boolean

Whether or not abbrev is an acronym of full abbrev can either have spaces or no spaces

Arguments: abbrev – String (ByVal) full – String

Subs and functions called: strfunc.numwords subsection 17.7 on page 71 strfunc.dissect subsection 17.12 on page 73

Called by: synonym.add_with_acronym subsection 18.7 on page 76

17.9. Function all_punc As Boolean

Whether a string is entirely punctuation

Arguments: s – String

Subs and functions called: none

Called by: none

17.10. Function matchindex As Single

Gives the percentage of larger word which smaller word matches

Arguments: word1 - String word2 - String

Subs and functions called: strfunc.num_diff_char subsection 17.11 on page 72

Called by: none

17.11. Function num_diff_char As Long

Counts the number of characters which are different between str1 and str2 only considers up to the length of the shorter string, and only up to 3 different

Arguments: str1 – String str2 – String

Subs and functions called: none

Called by: strfunc.matchindex subsection 17.10 on page 72

17.12. Function dissect As String

Splits a string according to a delimiter. Similar to dissect2 (subsection 17.13) but with arguments in a different order.

```
Arguments: in_string - String
number - Long
delimiter - String (Optional)
```

Subs and functions called: strfunc.dissect2 subsection 17.13 on page 73

```
Called by: pd.matchoption subsection 16.19 on page 66
    strfunc.is_acronym subsection 17.8 on page 72
    in_out.import_input_table subsection 21.4 on page 87
    in_out.do_text_file subsection 21.7 on page 89
```

17.13. Function dissect2 As String

If delimiter is not given it is assumed to be space.

```
Arguments: in_string - String
delimiter - String (Optional)
number - Long (Optional)
```

Subs and functions called: none

```
Called by: freetext_core.main_termref subsection 12.4 on page 50
     freetext_core.remove_ignorable subsection 12.9 on page 52
     freetext_core.readscore subsection 12.10 on page 53
     attrib.pd_search2 subsection 13.6 on page 55
     checkterms.check_all subsection 14.5 on page 56
     checkterms.if_qualify subsection 14.7 on page 57
     checkterms.if_dequalify subsection 14.8 on page 57
     pd.check_compressed subsection 16.2 on page 61
     pd.remove_from_compressed subsection 16.3 on page 61
     pd.correct_attr subsection 16.5 on page 62
     pd.matchposition subsection 16.18 on page 66
     strfunc.get_date subsection 17.2 on page 69
     strfunc.words subsection 17.4 on page 70
     strfunc.dissect subsection 17.13 on page 73
     strfunc.phrase_match_pattern subsection 17.15 on page 74
     synonym.sl_priority subsection 18.14 on page 78
     maintenance.read_attribute subsection 22.3 on page 90
     maintenance.process_termlist subsection 22.15 on page 93
```

17.14. Function is numeric As Boolean

Determines whether a string contains only a single number or part of a single number. If lab_results_mode is TRUE, words like 'normal', 'abnormal' etc. are considered to be numbers.

Arguments: instring – String lab_results_mode – Boolean (Optional)

Subs and functions called: strfunc.in_set subsection 17.5 on page 70

Called by: freetext_core.initial_search subsection 12.6 on page 51 pd.init_read subsection 16.20 on page 66 pd.st_type subsection 16.21 on page 67

17.15. Function phrase_match_pattern As Long

Whether or not strings 1 and 2 match (word by word) - used by maintenance.rm_attr. =number, *=text, ?=anything - for a whole word

Arguments: instring - String pattern - String

Subs and functions called: strfunc.numwords subsection 17.7 on page 71

strfunc.dissect2 subsection 17.13 on page 73
strfunc.is_text subsection 17.6 on page 71

Called by: maintenance.rm_attr subsection 22.6 on page 91

18. Module synonym

Priority codes: $5 = exact \ match \ (both \ ways) \ e.g. \ chronic obstructive pulmonary disease = copd;$ $4 = almost \ exact \ match \ (both \ ways) \ e.g. \ cancer = malignant \ neoplasm;$ $3 = moderate \ match \ (s1 \ is) \ e.g. \ b \ pne = bronchopneumonia; \ e.g. \ carcinoma \ (is \ a \ type \ of) = malignant \ neoplasm;$ $2 = non-standard \ abbreviation \ or \ distorted \ form; \ possible \ one-way \ match \ (s2 \ wider \ than \ s1) \ e.g.$ $rsi = repetitive \ strain \ injury;$ $1 = loosely \ associated \ (s2 \ wider \ than \ s1) \ e.g. \ foot \ (is \ a \ part \ of) = lower \ limb;$ -100 = opposite.

18.1. Global variables and constants

Const maxsynonym = 2000
s_used - Long
s1_sorted(maxsynonym) - String
s1_result(maxsynonym) - String (priority and numwords, used for get_search_summary)
s1_s2(maxsynonym) - String (not sorted)

s2_sorted(maxsynonym) – String (first sort order)

s2_s2num(maxsynonym) – Long (2nd sort desc)

s2_s1num(maxsynonym) – Long (3rd sort desc)

s2_priority(maxsynonym) - String (4th sort desc)

s2_s1(maxsynonym) – String (not sorted)

18.2. Sub infile

Inputs everything from filenumber 1

Arguments: none

Subs and functions called: none

Called by: freetext_core.init_all subsection 12.2 on page 49

18.3. Sub outfile

Outputs arrays to filenumber 1

Arguments: none

Subs and functions called: none

Called by: freetext_core.outfile_all subsection 12.3 on page 50

18.4. Sub init

Initialises synonym arrays

Arguments: none

Subs and functions called: synonym.s2 subsection 18.13 on page 78

synonym.sl subsection 18.13 on page 78

Called by: freetext_core.outfile_all subsection 12.3 on page 50

18.5. Sub del

Deletes entry

Arguments: s1 – String (ByVal)

s2 – String (ByVal)

Subs and functions called: none

18.6. Sub add

Adds a term to the synonym list updates priority if term already exists s1 and s2 are combined primary key - therefore there cannot be any duplicates

```
Arguments: s1 - String (ByVal)
s2 - String (ByVal)
priority - Long (Optional)
bothways - Boolean (Optional)

Subs and functions called: strfunc.numwords subsection 17.7 on page 71
wordlist.init_ignore subsection 20.5 on page 82
```

freetext_core.remove_ignorable subsection 12.9 on page 52

Called by: synonym.add_with_acronym subsection 18.7 on page 76

18.7. Sub add with acronym

Automatically add spaced-out version of acronym (e.g. mi would also add m i)

```
Arguments: s1 – String (ByVal)
s2 – String (ByVal)
priority – Long (Optional)
bothways – Boolean (Optional)

Subs and functions called: synonym.add subsection 18.6 on page 76
```

strfunc.is_acronym subsection 17.8 on page 72
strfunc.numwords subsection 17.7 on page 71

Called by: none

18.8. Function get_search_summary As String

Searches for instring in s1 synonym array

Arguments: instring - String

Subs and functions called: none

Called by: freetext_core.initial_search subsection 12.6 on page 51

18.9. Function trylink_2 As String

Tries to match a Read term segment to pd (between pd_start and pd_fin). Starts from the beginning of the Read term segment; tries to match the whole of pd between pd_start

and pd_fin, then tries to get the largest possible match. If not possible, tries smaller segments of the Read term but always starting from the beginning. OUTPUT: priority position_within_pd_start position_within_pd_fin read_fin (space separated). Give output with priority 6 if read_term_segment = pdstring

```
Arguments: read_term_segment - String (ByVal)

pd_start - Long

pd_fin - Long

cur_true - Boolean
```

Subs and functions called: pd.part_nopunc subsection 16.15 on page 65

strfunc.numwords subsection 17.7 on page 71 strfunc.words subsection 17.4 on page 70 pd.Attr subsection 16.8 on page 62 synonym.s2_pos subsection 18.11 on page 77

Called by: freetext_core.readscore subsection 12.10 on page 53

18.10. Function s2_pos As Long

Returns the first position of s2 text in s2 sorted list

Arguments: s2_text - String

Subs and functions called: none

Called by: synonym.trylink_2 subsection 18.9 on page 76

18.11. Function s1_pos As Long

Returns the first position of s1 text in s1 sorted list

Arguments: s1_text - String

Subs and functions called: none

Called by: list.expand subsection 15.4 on page 58

18.12. Function s2 As String

Arguments: s1_pos – Long

Subs and functions called: none

Called by: list.expand subsection 15.4 on page 58 synonym.init subsection 18.4 on page 75

18.13. Function s1 As String

Arguments: s1_pos – Long

Subs and functions called: none

Called by: list.expand subsection 15.4 on page 58 synonym.init subsection 18.4 on page 75

18.14. Function s1 priority As Long

Arguments: s1_pos – Long

Subs and functions called: strfunc.dissect2 subsection 17.13 on page 73

Called by: list.expand subsection 15.4 on page 58

19. Module terms

Contains the list of Read terms for the purposes of the program

19.1. Global variables and constants

Const max_usedterms = 100000

Const max_allterms = 150000

a_std_term(max_usedterms) - String (table of std_term (ordered) to get termref)

a_termref(max_usedterms) - Long (table of std_term (ordered) to get termref)

a_terms_used - Long

b_termref(max_allterms) - Long (to get std_term or attrib_str. All termrefs included)

b_std_term(max_allterms) - String

b_attrib_str(max_allterms) - String

b_type(max_allterms) - String (data type of Read term (pregnancy, labtest, death etc.))

b_terms_used - Long

19.2. Sub infile

Inputs everything from filenumber 1

Arguments: none

Subs and functions called: none

Called by: freetext_core.init_all subsection 12.2 on page 49

19.3. Sub outfile

Outputs arrays to filenumber 1

Arguments: none

Subs and functions called: none

Called by: freetext_core.outfile_all subsection 12.3 on page 50

19.4. Sub init

Arguments: none

Subs and functions called: terms.std_term subsection 19.8 on page 80

pd.Attr subsection 16.8 on page 62

Called by: freetext_core.outfile_all subsection 12.3 on page 50

list.test subsection 15.5 on page 59

maintenance.delete_superfluous_terms subsection 22.8 on page 91

19.5. Function true_term As Boolean

Whether a term contains a true part

Arguments: Termref – Long

Subs and functions called: terms.attrib_str subsection 19.9 on page 80

Called by: pd.check_compressed subsection 16.2 on page 61

19.6. Function exact_read_termref As Long

Attempts to find an exact match to Read (using std_terms), returning termref. NB Terms in std_term column have spaces before and after the words.

Arguments: search_term - String

Subs and functions called: none

Called by: list.bestmatch subsection 15.3 on page 58

maintenance.find_similar_term subsection 22.9 on page 92

19.7. Function read_type As String

Returns the type code of the Read Term (whether pregnancy, death, labtest etc.)

Arguments: Termref – Long

Subs and functions called: none

Called by: freetext_core.main_termref subsection 12.4 on page 50

19.8. Function std term As String

Standardised term for a termref

Arguments: Termref – Long

Subs and functions called: none

Called by: freetext_core.main_termref subsection 12.4 on page 50

freetext_core.readscore subsection 12.10 on page 53

terms.init subsection 19.4 on page 79

maintenance.delete_superfluous_terms subsection 22.8 on page 91

 $\textbf{maintenance.make_wordlist} \ subsection \ 22.10 \ on \ page \ 92$

maintenance.process_termlist subsection 22.15 on page 93

maintenance.expand_rightleft subsection 22.16 on page 94

19.9. Function attrib_str As String

Attribute string for a termref

Arguments: Termref – Long

Subs and functions called: none

Called by: freetext_core.readscore subsection 12.10 on page 53

terms.true_term subsection 19.5 on page 79

20. Module wordlist

3 tables for rapid lookup

20.1. Global variables and constants

Const maxsingle = 200000

Const maxdouble = 300000

Const maxwords = 100000

Const maxignore = 100

s_termref(maxsingle) - Long

s_words(maxsingle) - String

s_numwd(maxsingle) - Byte

 $s_max - Long$

d_termref(maxdouble) - Long

d_words(maxdouble) - String

 $d_numwd(maxdouble) - Byte$

 $d_{max} - Long$

w_words(maxwords) - String

w_clinical(maxwords) - Boolean (whether the word is possibly part of a Clinical Term)

w_top(40) - Long (start position for words of different lengths)

w_max - Long

ignorelist(maxignore) – String (words which can be ignored e.g. if, and, of, the)

ignorelistnum - Long

ignorephrase(maxignore) – String (words which can be ignored e.g. if, and, of, the)

ignorephrasenum - Long

20.2. Sub infile

Inputs everything from filenumber 1

Arguments: none

Subs and functions called: none

Called by: freetext_core.init_all subsection 12.2 on page 49

20.3. Sub outfile

Outputs arrays to filenumber 1

Arguments: none

Subs and functions called: none

Called by: freetext_core.outfile_all subsection 12.3 on page 50

20.4. Sub init

Initialises the wordlist arrays

Arguments: none

Subs and functions called: strfunc.words subsection 17.4 on page 70

wordlist.init_ignore subsection 20.5 on page 82

Called by: freetext_core.outfile_all subsection 12.3 on page 50

list.test subsection 15.5 on page 59

20.5. Sub init_ignore

Ignorable list

Arguments: none

Subs and functions called: pd.text subsection 16.24 on page 67

Called by: synonym.add subsection 18.6 on page 76
 wordlist.init subsection 20.4 on page 81
 maintenance.init_read_attr_tables subsection 22.2 on page 89
 maintenance.process_termlist subsection 22.15 on page 93

20.6. Function in_wordlist As String

Returns CLIN or WORD depending whether the word is clinical whether a word is in the wordlist list (sorted by wordlength, then word)

Arguments: instring – String

Subs and functions called: none

Called by: wordlist.in_wordlist_OLD subsection 20.7 on page 82

wordlist.wordsearch subsection 20.19 on page 85

20.7. Function in wordlist OLD As Boolean

Whether a word is in the wordlist list (sorted by wordlength, then word)

Arguments: instring – String

Subs and functions called: wordlist.in_wordlist subsection 20.6 on page 82

Called by: none

20.8. Function approx_wordlist As Long

Approximate position of a word in the wordlist list (sorted by wordlength, then word)

Arguments: instring – String

Subs and functions called: none

Called by: wordlist.wordsearch subsection 20.19 on page 85

20.9. Function pos wordlist As Long

Chooses either singlewords or doublewords depending on number of words in instring instring must contain either one or two words.

```
Arguments: search_top - Boolean
instring - String
min_numwd - Long
max_numwd - Long
```

Subs and functions called: wordlist.pos_doublewords subsection 20.11 on page 83 wordlist.pos_singlewords subsection 20.10 on page 83

Called by: none

20.10. Function pos_singlewords As Long

Position of first or last termref in singlewords. If result zero, the word is not in singlewords. search_top = True means look for the top one

```
Arguments: search_top - Boolean
instring - String
min_numwd - Long
max_numwd - Long
```

Subs and functions called: none

```
Called by: list.getlist subsection 15.8 on page 60
list.wordtermrefs_count subsection 15.9 on page 60
wordlist.pos_wordlist subsection 20.9 on page 83
wordlist.termref_in_singlewords subsection 20.16 on page 84
```

20.11. Function pos_doublewords As Long

Position of first or last termref in doublewords. If result zero, the word is not in doublewords. search_top = True means look for the top one

```
Arguments: search_top - Boolean
instring - String (ByVal)
min_numwd - Long
max_numwd - Long
```

Subs and functions called: strfunc.words subsection 17.4 on page 70

```
Called by: list.getlist subsection 15.8 on page 60
   wordlist.pos_wordlist subsection 20.9 on page 83
   wordlist.termref_in_doublewords1 subsection 20.17 on page 85
   wordlist.termref_in_doublewords2 subsection 20.17 on page 85
```

20.12. Function sng_termref As Long

Arguments: pos – Long

Subs and functions called: none

Called by: none

20.13. Function dbl_termref As Long

Arguments: pos – Long

Subs and functions called: none

Called by: list.getlist subsection 15.8 on page 60

20.14. Function dbl numwd As Long

Arguments: pos – Long

Subs and functions called: none

Called by: none

20.15. Function wordlist_termref As Long

If numwd greater then 1, uses doublewords dictionary

Arguments: pos – Long numwd – Long

Subs and functions called: none

Called by: list.getlist subsection 15.8 on page 60

20.16. Function termref in singlewords As Boolean

Whether a termref appears in a defined list within singlewords. top and bot must be at the top or bottom of a list with numwd

Arguments: Termref – Long

top - Long
bot - Long

Subs and functions called: wordlist.pos_singlewords subsection 20.10 on page 83

20.17. Function termref in doublewords1 As Boolean

Whether a termref appears in a defined list within doublewords. There are two copies of this function with different static variables, enabling fast searching with two different parts of the list. The variables top and bot must be at the top and bottom of the list.

bot - Long

Subs and functions called: wordlist.pos_doublewords subsection 20.11 on page 83

Called by: list.getlist subsection 15.8 on page 60

20.18. Function termref_in_doublewords2 As Boolean

Whether a termref appears in a defined list within doublewords (second copy of this function).

Arguments: Termref – Long

 $\begin{array}{c} \textbf{top} - Long \\ \textbf{bot} - Long \end{array}$

Subs and functions called: wordlist.pos_doublewords subsection 20.11 on page 83

Called by: list.getlist subsection 15.8 on page 60

20.19. Function wordsearch As String

Tries to convert a word into a standard form (or without spelling mistakes) which is in wordlist. Returns CLIN (for a clinical word) or WORD (for any other word) followed by the correctly spelled word; blank if the spelling cannot be corrected. See subsection 4.4 for more information.

Arguments: word – String (ByVal)

do_spellcheck - Boolean (Optional)

Subs and functions called: wordlist.in_wordlist subsection 20.6 on page 82

wordlist.approx_wordlist subsection 20.8 on page 82 freetext_core.fuzzylink subsection 12.11 on page 53

Called by: freetext_core.initial_search subsection 12.6 on page 51

20.20. Function ignorable As Boolean

Whether or not a word is in the ignorable list for Read matching

Arguments: instring – String

Subs and functions called: none

Called by: freetext_core.initial_search subsection 12.6 on page 51 freetext_core.remove_ignorable subsection 12.9 on page 52 freetext_core.readscore subsection 12.10 on page 53 maintenance.read_attribute subsection 22.3 on page 90

20.21. Function ignore max As ignore max()

Arguments: none

Subs and functions called: none

Called by: maintenance.read_attribute subsection 22.3 on page 90

20.22. Function ignore_words As String

Arguments: pos – Long

Subs and functions called: none

Called by: maintenance.read_attribute subsection 22.3 on page 90

20.23. Function remove_ignore_phrases As String

Removes phrases which are found in 'ignorable' list

Arguments: instring – String

Subs and functions called: wordlist.initial_process subsection 20.24 on page 86

Called by: freetext_core.main subsection 12.5 on page 51
maintenance.read_attribute subsection 22.3 on page 90
maintenance.make_std_term_with_attr subsection 22.5 on page 91

20.24. Function initial_process As String

Initial processing of wordlist

Arguments: instring – String

Subs and functions called: none

Called by: wordlist.remove_ignore_phrases subsection 20.23 on page 86

21. Module in_out

21.1. Function filepath As filepath()

Analyses a single text. Uses input and output tables

Arguments: none

Subs and functions called: list.test subsection 15.5 on page 59

in_out.input_string subsection 21.2 on page 87
freetext_core.init_all subsection 12.2 on page 49
freetext_core.main subsection 12.5 on page 51
freetext_core.main_termref subsection 12.4 on page 50
in_out.results_output subsection 21.6 on page 88

Called by: none

21.2. Function input_string As String

Arguments: id – Long

Subs and functions called: pd.text subsection 16.24 on page 67

Called by: in_out.filepath subsection 21.1 on page 87

21.3. Function read_term As String

Returns the actual Read or OXMIS term (not std_term) for a termref

Arguments: Termref – Long

Subs and functions called: none

Called by: list.display subsection 15.6 on page 59 in_out.results_output subsection 21.6 on page 88

21.4. Sub import_input_table

Imports texts from a tab delimited table: id, text (no text qualifier; no header row); deletes current input and output table

Arguments: filepath – String text_col – Long id_col – Long (Optional) delimiter – String (Optional)

```
termref_col - Long (Optional)
has_header - Boolean (Optional)
```

Subs and functions called: strfunc.dissect subsection 17.12 on page 73

pd.text subsection 16.24 on page 67

Called by: none

21.5. Sub do_input_table

Analyses input table

```
Arguments: with_termref - Boolean (Optional)

death_ - Boolean (Optional)

pregnant_ - Boolean (Optional)

debug_ - Boolean (Optional)

append - Boolean (Optional)

labtest - String (Optional)

date_only - Boolean (Optional)

sicknote - Boolean (Optional)
```

Subs and functions called: freetext_core.init_all subsection 12.2 on page 49

freetext_core.main_termref subsection 12.4 on page 50
pd.text subsection 16.24 on page 67

freetext_core.main subsection 12.5 on page 51
in_out.results_output subsection 21.6 on page 88

Called by: none

21.6. Sub results_output

Places the results in the output table

Arguments: id – Long debug_ – Boolean

Subs and functions called: pd.max subsection 16.27 on page 68

strfunc.words subsection 17.4 on page 70
pd.mean subsection 16.9 on page 63
in_out.read_term subsection 21.3 on page 87
pd.Attr subsection 16.8 on page 62
strfunc.in_set subsection 17.5 on page 70

Called by: in_out.filepath subsection 21.1 on page 87 in_out.do_input_table subsection 21.5 on page 88

21.7. Sub do_text_file

```
Analyses text file
```

```
Arguments: infile – String
     outfile - String
     id_col - Long
     text_col - Long
     delimiter – String (Optional)
     has_header - Boolean (Optional)
     termref_col - Long (Optional)
     death_ - Boolean (Optional)
     pregnant_ - Boolean (Optional)
     append – Boolean (Optional)
     labtest – String (Optional)
     date_only - Boolean (Optional)
     sicknote - Boolean (Optional)
Subs and functions called: freetext_core.init_all subsection 12.2 on page 49
     strfunc.dissect subsection 17.12 on page 73
     freetext_core.main_termref subsection 12.4 on page 50
     freetext_core.main subsection 12.5 on page 51
     pd.max subsection 16.27 on page 68
     strfunc.words subsection 17.4 on page 70
     pd.mean subsection 16.9 on page 63
```

Called by: none

22. Module maintenance

pd.Attr subsection 16.8 on page 62

22.1. Global variables and constants

```
r1_raw_pattern(50) - String (read_attr1 table, stored as arrays for faster processing)
r1_position(50) - String
r1_replacement(50) - String
r1_num - Long
r2_pattern(100) - String (read_attr2 table, stored as arrays)
r2_attr(100) - String
r2_num - Long
```

22.2. Sub init read attr tables

Imports all data from Read attribute tables into arrays

Arguments: none

Subs and functions called: wordlist.init_ignore subsection 20.5 on page 82

Called by: maintenance.read_attribute subsection 22.3 on page 90 maintenance.make_std_term_with_attr subsection 22.5 on page 91

22.3. Function read_attribute As String

Generates a string characterising the important words of each standardised Read term (Read read_std_term). For example, 'TTIIFF' means first two words are true, next two can be ignored, and last two are false. Results stored in the attr column of the terms table.

```
Arguments: read_std_term - String (Optional)
dont_init_pd - Boolean (Optional)
init_lookup - Boolean (Optional)
```

Subs and functions called: maintenance.init_read_attr_tables subsection 22.2 on page 89

```
pd.init_read subsection 16.20 on page 66
wordlist.remove_ignore_phrases subsection 20.23 on page 86
pd.part_punc subsection 16.28 on page 69
strfunc.numwords subsection 17.7 on page 71
strfunc.is_text subsection 17.6 on page 71
strfunc.dissect2 subsection 17.13 on page 73
wordlist.ignorable subsection 20.20 on page 85
strfunc.words subsection 17.4 on page 70
wordlist.ignore_max subsection 20.21 on page 86
wordlist.ignore_words subsection 20.22 on page 86
maintenance.rm_attr subsection 22.6 on page 91
```

Called by: maintenance.make_std_term_with_attr subsection 22.5 on page 91

22.4. Function make_std_term As String

Creates standardised Read term (std_term) - also converts a/n, c/o, h/o etc.

```
Arguments: raw_term - String (ByVal)
init_lookup - Boolean (Optional)
```

Subs and functions called: maintenance.make_std_term_with_attr subsection 22.5 on page 91

22.5. Function make_std_term_with_attr As String

Creates standardised Read term (std_term) with attribute (e.g. negation)

```
Arguments: raw_term - String (ByVal) init_lookup - Boolean (Optional)
```

Subs and functions called: maintenance.init_read_attr_tables subsection 22.2 on page 89

```
pd.init_read subsection 16.20 on page 66
wordlist.remove_ignore_phrases subsection 20.23 on page 86
maintenance.read_attribute subsection 22.3 on page 90
pd.part_nopunc subsection 16.15 on page 65
```

Called by: maintenance.make_std_term subsection 22.4 on page 90 maintenance.process_termlist subsection 22.15 on page 93

22.6. Sub rm_attr

Output is the new attribute string. Instring is the Read term with punctuation

```
Arguments: instring - String
pattern - String
cur_attr - String
new_attr - String
```

Subs and functions called: strfunc.phrase_match_pattern subsection 17.15 on page 74

Called by: maintenance.read_attribute subsection 22.3 on page 90

22.7. Sub delete_long_terms

Deletes all terms with >6 non-ignorable words from 'terms' table and wordlist.

Arguments: none

Subs and functions called: maintenance.term_remove_NEW subsection 22.13 on page 93 pd.Attr subsection 16.8 on page 62

Called by: none

22.8. Sub delete_superfluous_terms

Deletes all superfluous terms from 'terms' table and wordlist.

Arguments: none

Subs and functions called: terms.init subsection 19.4 on page 79

terms.std_term subsection 19.8 on page 80
maintenance.term_remove_NEW subsection 22.13 on page 93
maintenance.find_similar_term subsection 22.9 on page 92

Called by: none

22.9. Function find similar term As Long

Returns the termref of a similar term without the or of an identical term

Arguments: interm - String start_phrase - String (Optional) end_phrase - String (Optional)

Subs and functions called: terms.exact_read_termref subsection 19.6 on page 79

Called by: maintenance.delete_superfluous_terms subsection 22.8 on page 91

22.10. Sub make_wordlist

Generates 3 tables: singlewords, doublewords, wordlist. Also generates the lookup table file.

Arguments: none

Subs and functions called: terms.std_term subsection 19.8 on page 80

pd.Attr subsection 16.8 on page 62
maintenance.count_t subsection 22.11 on page 92
strfunc.words subsection 17.4 on page 70
freetext_core.outfile_all subsection 12.3 on page 50

Called by: none

22.11. Function count_t As Integer

Counts number of TRUE words in attr_string

Arguments: attr_string - String **Subs and functions called:** none

Called by: maintenance.make_wordlist subsection 22.10 on page 92

22.12. Sub term_remove_BATCH

Removes termrefs from lookup tables; supply a comma separated list of termrefs

Arguments: Termref_list - String Comment - String (Optional)

Subs and functions called: none

Called by: none

22.13. Sub term remove NEW

Removes a single Read/OXMIS term

Arguments: Termref – Long Comment – String (Optional)

Subs and functions called: none

Called by: maintenance.delete_long_terms subsection 22.7 on page 91 maintenance.delete_superfluous_terms subsection 22.8 on page 91

22.14. Function read code oxmis As String

Arguments: oxmis_termref - Long

Subs and functions called: none

Called by: maintenance.process_termlist subsection 22.15 on page 93

22.15. Sub process_termlist

Processes the termlist and regenerates lookup tables

Arguments: blank_only - Boolean (Optional)
not_readcode - Boolean (Optional)
termlist - String (Optional)

Subs and functions called: wordlist.init_ignore subsection 20.5 on page 82 maintenance.read_code_oxmis subsection 22.14 on page 93 maintenance.make_std_term_with_attr subsection 22.5 on page 91 terms.std_term subsection 19.8 on page 80 pd.Attr subsection 16.8 on page 62 strfunc.dissect2 subsection 17.13 on page 73

22.16. Sub expand_rightleft

Processes termlist: converts l and lt to left, and vice versa for right; only if the termlist contains terms for BOTH RIGHT AND LEFT. Need to regenerate wordlists afterwards.

Arguments: none

Subs and functions called: terms.std_term subsection 19.8 on page 80