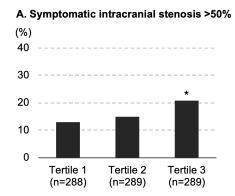
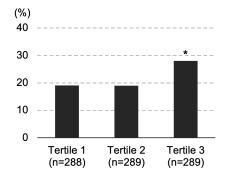
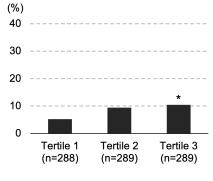
# Supplementary Figure 1. Prevalence of atherosclerotic diseases



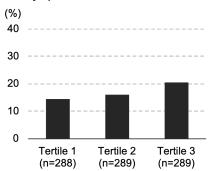
# C. Intracranial stenosis >50% in the anterior circulation



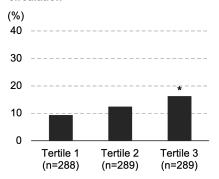
## E. Symptomatic extracranial carotid stenosis >50%



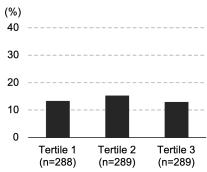
#### B. Asymptomatic intracranial stenosis >50%



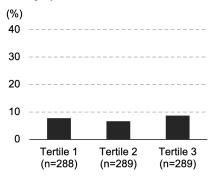
# D. Intracranial stenosis >50% in the posterior circulation



## F. Symptomatic extracranial carotid stenosis 30-50%



# G. Asymptomatic extracranial carotid stenosis >50%



\* P<0.05

Patients were divided into three groups according to the tertile of TyG index: tertile 1, <8.48; tertile 2, 8.48–9.01; and tertile 3, >9.01.