

b

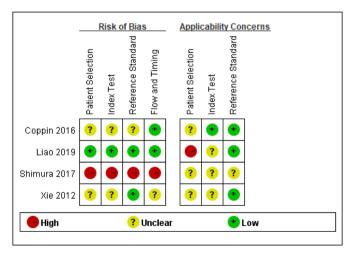
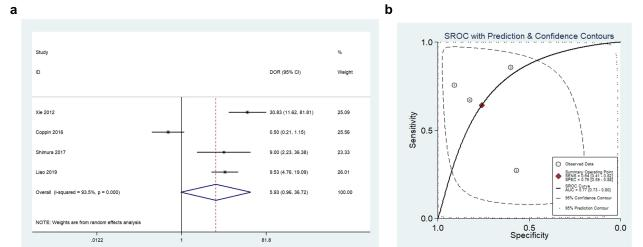
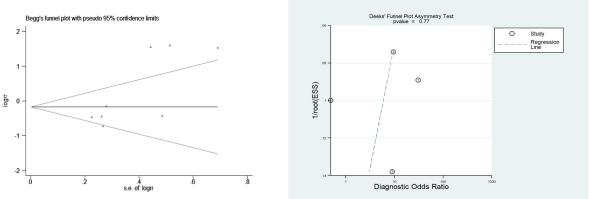


Fig. S1 a Risk of bias and applicability concerns; b Risk of bias and applicability concerns.



**Fig. S2 a** Diagnostic odds ratio of galectin-3 for diagnosis of pancreatic cancer; **b** Summary receiver operating characteristic (SROC) curve for the diagnostic accuracy of galectin-3 in diagnosing for pancreatic cancer.

a



b

Fig. S3 Funnel plot for publication bias. a Begg's funnel plot; b Deeks' funnel plot.