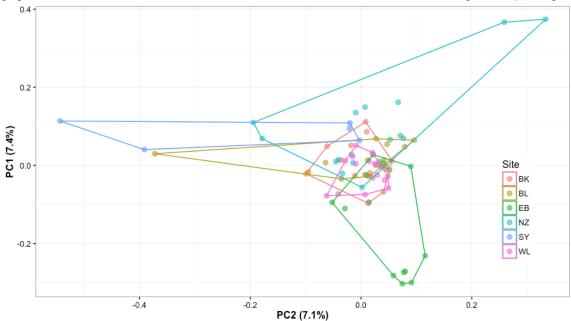
Figure S1. (a-d) PCA plots of *An. gambiae* chromosome arms not shown in the main text

Each dot represents an individual mosquito (N=79) from one of the six sampling sites, which are color-coded according to the legend as follows: BK (Bukasa); BL (Bugala); EB (Entebbe); NZ (Nsadzi); SY (Sserinya), and WL (Wamala). The first principal component (PC1) and its percentage variance are represented on the y-axis, and, likewise, the second principal component (PC2) and its percentage variances are represented on the x-axis. n refers to the number of SNPs mapped to the chromosome arm using AgamP4 as a reference genome [42].

(a) Chromosome 2R after removal of the 2Rb inversion (n = 1,307)



(b) Chromosome 3L (n = 936)

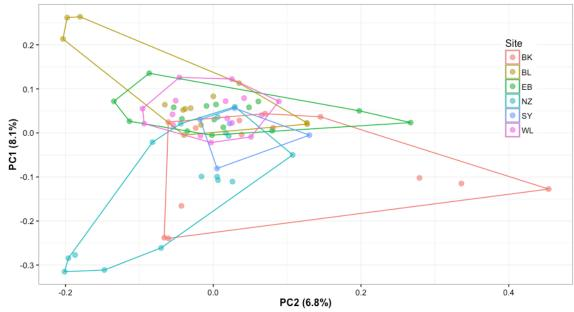
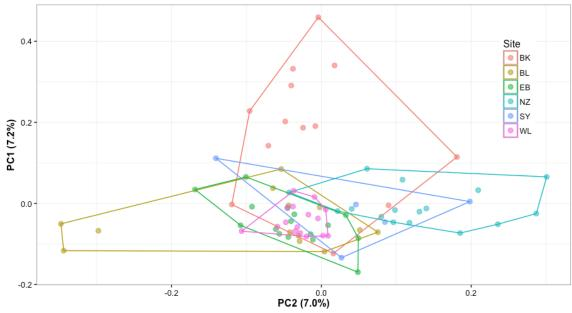


Figure S1. (a-d) PCA plots of *An. gambiae* chromosome arms not shown in the main text





(d) Chromosome X (n = 347)

