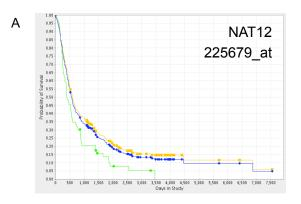
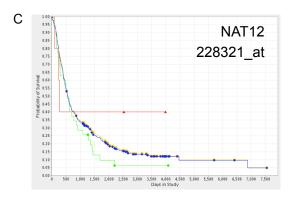
Supplementary Figure 3

В

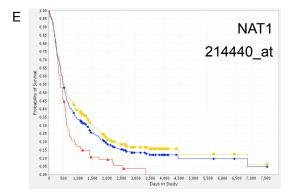
F



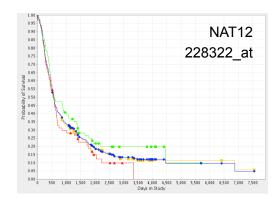
Number of samples in group: Down-Regulated: 66 Intermediate: 277 Up-Regulated vs. Intermediate: p= 0.0060614742



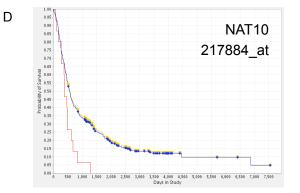
Number of samples in group: Up-Regulated: 5 Down-Regulated: 35 Intermediate: 303 Up-Regulated vs. Intermediate: p= 0.5067904872 Down-Regulated vs. Intermediate: p= 0.2177514054



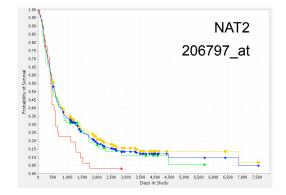
Number of samples in group: Up-Regulated: 83 Intermediate: 260 Up-Regulated vs. Intermediate: p= 1.130635E-4



Number of samples in group: Up-Regulated: 66 Down-Regulated: 76 Intermediate: 201 Up-Regulated vs. Intermediate: p= 0.5535712293 Down-Regulated vs. Intermediate: p= 0.2266796943



Number of samples in group: Up-Regulated: 15 Intermediate: 328 Up-Regulated vs. Intermediate: p= 0.0060838757



Number of samples in group: Up-Regulated: 31 Intermediate: 238 Up-Regulated vs. Intermediate: p= 0.02067296