Additional File 2. Outcome of EQUSIT Scenario analysis for poorest quintile in Burkina Faso

150

100

0

Number of deaths avertible

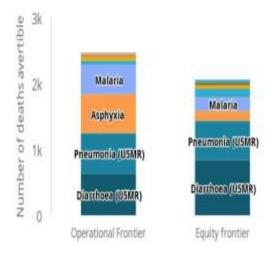


Fig 2a. Avertible under-fve mortality by cause

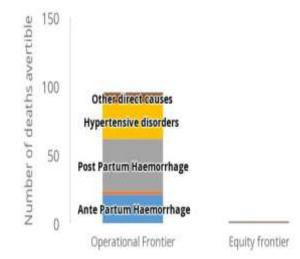


Fig 2b. Avertible maternal mortality by cause

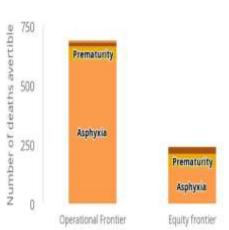


Fig 2c. Avertible neonatal mortality by

cause

Cperational Frontier Equity frontier

Fig 2d. Avertible maternal mortality by intervention package

50 Delivery by skilled professional




Fig 2e. Avertible under-five mortality by intervention package

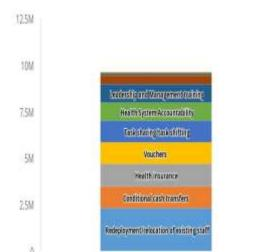


Fig 2f. Estimates of cost generation for the analysis

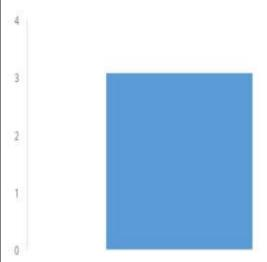


Fig 2g. Cost per capta of avertible number of deaths in the scenario