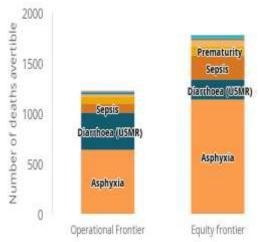
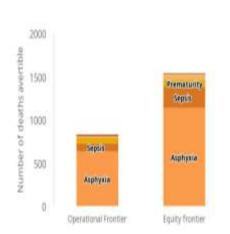
Additional File 3. Outcome of EQUSIT Scenario analysis for poorest quintile in Ghana

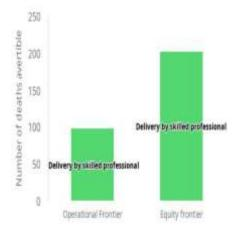


250 Number of deaths avertible 200 Other direct causes Sepsis 150 Hypertensive disorders 100 Other direct causes Post Partum Haemorrhage Hypertensive disorders Intrapartum hemorrhage 50 Post Partum Haemorrhage Intrapartum hemorrhage Ante Partum Haemorrhage Ante Partum Haemorrhage 0 Operational Frontier Equity frontier

Fig 3a. Avertible under-fve mortality by cause

Fig 3b. Avertible maternal mortality by cause





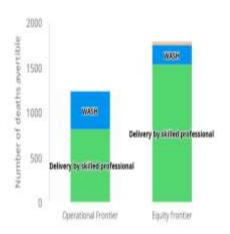


Fig 3c. Avertible neonatal mortality by cause

Fig 3d. Avertible maternal mortality by intervention package

Fig 3e. Avertible under-five mortality by intervention package

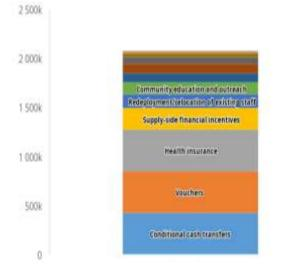


Fig 3f. Estimates of cost generation for the analysis

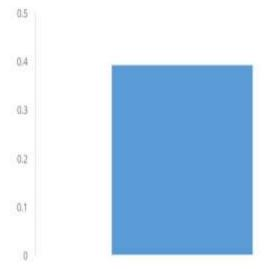


Fig 3g. Cost per capta of avertible number of deaths in the scenario