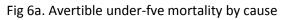
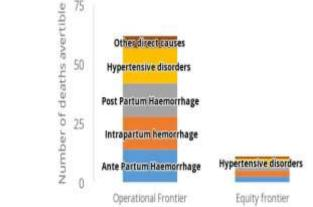


Additional File 6. Outcome of EQUSIT Scenario analysis for poorest quintile in Senegal

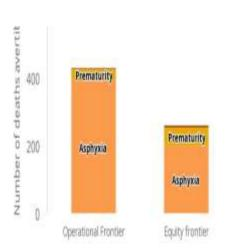


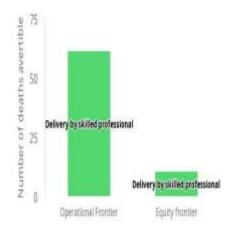


Other direct causes

Fig 6b. Avertible maternal mortality by cause

75





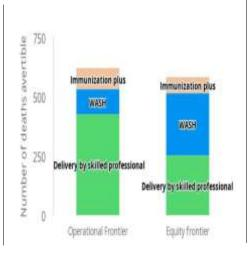


Fig 6c. Avertible neonatal mortality by cause

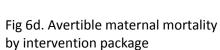


Fig 6e. Avertible under-five mortality by intervention package

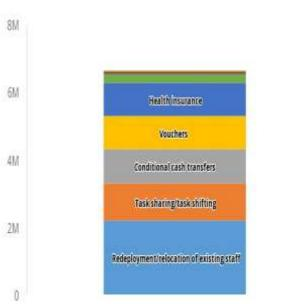


Fig 6f. Estimates of cost generation for the analysis

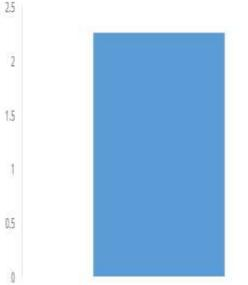


Fig 6g. Cost per capta of avertible number of deaths in the scenario